French bodies are normally jointed at the shoulders, elbows, hips and knees, FB = French Body.



### FB550S. 6" (15.25cm). Fits:

PETITE EJ (S347) PETITE AT (S348) PETITE LAUGHING JUMEAU (\$349) PETITE BRU (S350) PETITE JUMEAU (\$351) PETITE JUMEAU LYRIC (S352) PETITE SCREAMER (S353) PETITE A MARQUE (S354) PETITE STEINER KAHLIE (\$355) PETITE FG (S356) PETITE RD (S358) PETITE ORIENTAL (\$359) PETITE PAN (S362)

Patterns: Refer to Petite section.

### FB7S. 6.5" (16.5cm).

#### Fits:

AT SILVER (S87) MARQUETTE (Á. MARQUE III) (SI 52) BRU SHANDELE IV (S94) JUMEAU ARIELLE IV (S95) JUMEAU LYRIC MILETTE (S198) LAUGHING JUMEAU II (SI50) Discontinued JUMEAU LACIE (S90) Discontinued

Patterns: Refer to Milette section.



### FB8S. 8" (20-25cm)

Fits: E.J. DOLLIN (S92) JÚMEAU LYRIC MILETTE (S198) AT SILVER (S87) STEINER KÄHLIEV (S99) BEBE CHARMANT MILETTE (S343) JUMEAU ARIELLE IV (S95) BRU SHANDELE IV (S94) MARQUETTE (A. MARQUE III) (SI 52) LAUGHING JUMEAU II (SI50) Discontinued JUMEAU LACIE (S90) Discontinued

Patterns: Refer to Milette section.

### Patterns for FB10S-FB10JS:

- CP407 French dress, underwear, hat CP450 Bretelle dress with five variations
- CP451 Dress and underwear for Pauline (\$189)
- CP452 Nina's dress and bonnet (S320)
- LII612 French frock, petticoat, drawers (same style as LII6II for Milette)





FBI0S. 9" (23cm).

PHENIX BEBE III (S85)

LADY MARGARET (SI37)

ANGELICA BRU BEBE (\$220)

PORTRAIT OF JEANNE (SI39)

XI GIRL II (SI59) Discontinued

FBI0JS. 9" (23cm)

PORTRAIT OF JEANNIE (\$139)

Fits:

Fits:

PAULINE (SI89) LADY MARGARET (SI37)

AT NINA (S320)





CP450

### FB12S. 10.75" (27-25cm)

Fits: XI GIRL (S108) CELESTE C-STEINER (S39) CIRCLE DOT BRU ESTELLE (SII2) BRU SHANDELE III (S65) CHERRY RIPE (S854) STEINER EMILIE (S304) Discontinued MELISSA (S858) Discontinued PHENIX BEBE II (S84) Discontinued



### Patterns for FB12S-FB12JS:

- CP401 Jumeau Lyric outfit, blouse, skirt, coat, drawers, slip, socks, shoes
- CP402 Cassandra coat dress, French Bebe style

CP403 Stobe French dress

CP407 French dress, underwear, hat (for photo see FB10S)

- CP408 Elaborate dress, slip. CP409 Bretelle dress with variations. CP410 Kate Greenaway-style dress,
- underwear LII615 French frock with apron,
- bustle (same style as L11612, see FBIOS). LI5815 1890's dress and guimpe
- /blouse with variations

CP401



CP402

CP410





CP40



### FB|2|S. 10.75" (27-25cm)

Fits: XI GIRL (SI08) CELESTE. C-STEINER (S39) STOBE (S26H) JUMEAU LYRIC (SI23) CHERRY RIPE (S854) SONNEBERG CHILD (DAG) LONG FACED JUMEAU III (S2H) Discontinued STEINER EMILIE (S304) Discontinued PAN III (S184) Discontinued MELISSA (S858) - Discontinued PHENIX BEBE II (S84) Discontinued H-HELENE III (S174) Discontinued

www.seeleys.com

CP403



### FB14S. 12" (30.5cm)

#### Fits:

BEBE CHARMANT (DAG970) BRU BREVETE (S324) BEBE LOUVRE (SII8) BRU MELINDA (SI 22) LONG FACE JUMEAU IIB (S187) PAN II (SI83) SCHMITT LILETTE (SI8I) H-HELENE II (SI73) JULIE STEINER (S25H) PHENIX BEBE (S82) MAY (DAG) JOY II (S334) BEBE FRANCAIS (S339) A.T. RENTILLE (S033H) A.T. DESIREE II (S97) Discontinued

### FB|4|S. 12" (30.5cm)


#### Fits:

BEBE LOUVRE (SII8) LONG FACE JUMEAU IIB (S187) BEBE FRANCAIS (S339) BEBE CHARMANT (DAG970) E.J. CAMILLE II (S253ST)

### Patterns for FB14S-FB14IS

- CP501 Dress with shirred front, pleated skirt, slip
- CP503 French dress with tucks
- CP505 Dress, petticoat, pantalets
- CP506 Bretelle dress
- CP507 French dress, underwear for Bru Brevete (S324)
- CP508 Dress, underwear, bonnet for Bebe Charmant (photo shown on doll, DAG970)
- L14116 Lanvin all-pleated dress from 1916 LI5817 1890's Dress and guimpe, blouse
- with variations (same style as LI5815 on FB12) MP34 Slip and underpants





MP34

CP6501





FB17S. 17" (43.2cm)

#### Fits:



SCHMITT LILY (SI56) AI IT CELINE (S345) DANIELLE (SI 53) E. J. CAMILLE (SI85ST) CHANELLE II, C-STEINER (SI93ST) E.J. SIMONNE (SI 29) MLLE. LILIANNE (S325ST) KAHLIE II (S83) Discontinued ENNIE (S819) Discontinued

Patterns: LI5322 Balloon-sleeve dress. (same style as LI5320 on FBI6(S) LSI6 Boots. (see photo on FBI6JS section) CP6500 Drop-waist dress. (shown on Mlle. Lilianne S325ST) CP6501 Chemise, drawers, petticoat.

L14116

### FB16S. 14.75" (37.5cm.)

#### Fits:

A.T. DESIREE I (S93) LARGE MARQUE (SI69) BRU SHANDELE II (S59) JOY (S333) SWISS HEIDI (DAG) MIRANDA (S35) Discontinued F.G. YVONNE (SI 27) Discontinued LITTLE JEN (S820) Discontinued

#### Patterns:

CP602 1880s dress with bustle, drawers, hat CP603 French dress, jacket, vest, hat, slip, drawers CP604 Boy's matching suit, vest, shirt, underpants, hat CP607 Dress, half-slip, and all-in-one teddy for Joy (S333) L14119 Lanvin all-pleated dress from 1916 (same style as LI4II6 on FBI4S)

L15819 1890s dress and guimpe/blouse with variations (same style as LI5815 on FBI2S)







### FB165. 15.5" (39.25cm.)

#### Fits: BEBE FLEUR (DAG) JUMEAU ARIÈLLE III (**S80**) RD MOLINNE III (SI66) LONG FACE II (SI80) DANIELLE II (PARIS BEBE) (SI54) BRU COLOMBINE (SI26) SWISS HEIDI (DAG) LITTLE JEN (S820) Discontinued F.G. YVONNE (S127) Discontinued

FB16JWS. 15.5"

(39.25cm.) Fits: PAN (S182) H-HELENE (SI7I) BRU COLOMBINE (SI26) ASMINE II (S828) SCHMITT LILY (S156)

### FB16JWSFC. 15.5" (39.25cm.)

Fits: BRU COLOMBINE (SI26)



### Patterns for FB16JS-FB16JWS -FB16JWSFC

CP606 Elaborate PAN costume: Dress, jacket, hat, slip, camisole, pantaloons, mitts, purse, parasol and boots (shown on doll, S182) L15320 Balloon-sleeve dress w. varitions LSI6 Boots with variations





CP606

LS16





### FB18S. 17.75" (45cm)

Fits: DANIELLE I (SI 53) RD MOLINNE (SI64) CHANELLE II, C-STEINER (SI93ST) JUMEAU ARIELLE II (S78) KAHLIE I (S8I) LONG FACE JUMEAU (SI79) MERILIE A.T. (S31H) EDEN BEBE (S335)



L14526 Dress with variations

Patterns:

L15323 Balloon sleeve dress with variations (same style as LI5320 on FBI6JS)

LSI6 boots with variations. (see photo on FBI6JS section)



### FB230S. 22" (56cm)

Fits: JUMEAU ARIELLE (S75) C-STEINER CHANELLE (SI92ST) CLAUDETTE (SI8) RD MOLINNE (SI64)



CP1650

CP1601

Pattern: CP1650 Queen Elizabeth costume with toque

FB24S. 24" (61cm)

C-STEINER CHANELLE (SI92ST)

JUMEAU ARIELLE I (S75)

F.G. JEAN CLAUDE (SIT)

Fits:

### FB19S. 18" (46cm)

#### Fits:

BRU SHANDELE (S58) CHANELLE II, C-STEINER (SI93ST) DANIELLE (SI53) ZELMA (MIOOI) RD MOLINNE II (S165) Discontinued KAHLIE II (S83) Discontinued

#### Patterns:

CP8001 French sailor dress, petticoat, drawers, hat DP1003 Marguerite dress, jacket, pantaloons, hat LI3222 Boy's Russian and sailor suits, 1894-1901 L14122 Lanvin all-pleated dress from 1916 (same style as LI4II6 on FBI4S) L12522 Cut-away-jacket, dress from 1883 LU188022 Underwear: Chemise, petticoat, and drawers





DP1003

CP8001

LI 3222





### FB21.5S. 21" (53.25cm)

Fits: CHRISTINNE (S370) MERILLE A.T. (S3 I H) KAHLIE I (S81) SFBJ SUZANNE (OED3066) BRU SOLANGE (S342) JUMEAU ARIELLE I (S75) RD MOLINNE (SI64) F.G. CLAUDETTE (SI8) F.G. JEAN CLAUDE II (S38) Discontinued SFBJ SANDY (S41) Discontinued [ENNIFER (S818) Discontinued JASMINE (S827) Discontinued

**Patterns:** 



CP2001









Pattern: CP1601 Drop-waist dress, underwear

### FB245S. 24" (61cm)

Fits: C-STEINER CHANELLE (SI92ST)

FB255S. 25" (63.5cm)

FB265S. 26" (66cm)





CP2002

CP2003

CP2004

DPI013

CP2001 1880s French dress, slip, underwear CP2002 Dress, slip, pantaloons, hat CP2003 Jean Claude pants, jacket, tie underpants CP2004 Dress, slip, drawers CP2006 Long waisted dress with French drape. (shown on Christinne, S370) DP1013 Turn of the century winter costume: skirt, jacket, hat, muff, slip, underwear. L14528 Princess dress with variations. (same style as L14526 on FB18S)



### FWB14. 14" (35.5cm)

Fits: JOY II (S334) GENEVIEVE (DAGMold) BEBE LOUVRE (SII8) BRU BREVETE (S324) BEBE FRANCAIS (\$339) BRU MELINDA (SI 22)

Pattern:



**#INTREPIDPTN** Genevieve costume



### FMB14. 12.5" (37.5cm)

#### Fits:

PRINCESS DESIREE (ARIELLE) (S671M) BRIGITTE JUMEAU (LONG FACE) (S661M) CHRISTINA (PHENIX BEBE) (S662M) MARGARETÀ (H-DOLL) (Sé63M) CARL GUSTAF (CLAUDE) (S665M) FG MECHANICAL (S672M)

Patterns: See Mechanical dolls section.

### GERMAN COMPOSITION BODIES AND PATTERNS

These are child bodies with jointed elbows, shoulders, knees, and hips and a few of the largest sizes with jointed wrists. GB = German Body.

### GB650S. 6.5" (16.5cm)

### Fits:

MAX (SI68R) MORITZ (OED3033) KESTNER JOE/JOSEPHINE (\$327) KESTNER MEG (S328) JDK 185 AMANDA (\$329) IDK 178 STEPHEN/STEPHANIE (S330) ELITA (S344)

#### Patterns:

tion)

CP9003 Original dress with fitted waist, underwear (for photo see Annette section) CP9004 Boy's authentic colonial costume(for photo see Annette section) CP9005 Double-breasted coat, cap, knitted mit


tens, purse (for photo see Annette section) CP9006 Two Kate Greenaway-style yoked dress, underwear (for photo see Annette sec-CP9007 Suit, vest for Max & Moritz


Fits:



**GB8S.** 7.5" (19cm)

Fits: DEAR GOOGLY (SOOIH) HENRI (S049) EMERALD (S247) WHISTLER (SOIOH)





### **Patterns:**

CP302 Googly dress (shown on Googly, S001H) CP303 Matching boy's suit CP316 Whistler romper suit LI3912 Romper suit with variations (same style as LI3909 on GB7S)





### GB8.75S. 8" (20.25cm)

Fits: LITTLE STAR (SI78) MEIN LIEBLING III (SI5I) JENETTE (S823) Discontinued UNCLE SAM (S30H) Discontinued TADEUS (SI57) Discontinued

Patterns:

CP1701 Dress, apron, slip drawers CP1702 Low-waisted dress, slip drawers

MEIN LIEBLING III (SI5I) ARTHUR (S042) K\*R 101 PETER (S056H) K\*R FUNNY FACE (S602) Discontinued JDK 221 LITTLE GOOGLY (S008H) Discontinued

**GB7S.** 6.75" (17cm)

#### Patterns:

CP210 Regional costume: skirt, blouse, vest, apron, slip, drawers

CP211 Bavarian folk costumes: skirt, blouse, slip, underpants for girl. Short pants, shirt, underwear, for boy.

LI3909 Romper suit with variations





CP211



113909



### GBIOS. 10" (25.5cm)

HENRI (S49) WHISTLER (SIOH) FAYE (S27H) FRANKIE (SI2I) Discontinued

L12614 Buster Brown suit with variations



112614




CP1701

### GERMAN COMPOSITION BODIES AND PATTERNS

### GB105S. 11" (28cm)

Fits: DIE SCHWESTER II (S361)



Pattern: CP1801 Sailor dress, underwear, hat pattern (shown on Die Schwester, **S361**)



### **GBIIOS.** II" (28cm)

Fits: ANITA (\$323) K&H LORIE (SOIIH) S&H INGRID (SI58) HEUBACH CHARMER (S258)

### GBIIS. II" (28cm)

### Fits:

S&H INGRID (SI58) K&H LORIE (SIIH) ANNELISE (S322) ANITA (\$323) ROBERT (SI94)

### Patterns for GBII0S-GBIIS

CP1901 Norwegian folk costume for girl

CP1903 Dress, slip, drawers for girl

CP2000 Sailor Costume (shown on Charmer, S258)

L15414 Boy's wardrobe: straight pants, knickers, two short jackets, shirt with variations

LUI92013 Boy's one-piece underwear





CP1903





### GBI2S. II" (28cm).

Fits: KESTNER'S ANA (S321) K&H LORIE (SOIIH) INGRID (SI 58)



CP3000

Pattern: CP3000 1910 party dress with pleats and underwear





### GBI3S. 13" (33cm)

### Fits:

CARLA JDK (SI67) HANS/GRETCHEN (OED3025) JOHANN (SI55) MAY (DAGMold) MARY ANN (S880) Discontinued

#### Patterns:

CP4004 Lorelei's regional costume: blouse, skirt, vest, apron, scarf, hat, underwear. CP4005 Carla's dress, slip drawers CP4006 Dress and underwear for Mary Ann (S880) and others CP4008 Boy's outfit DP1006 Hans/Gretchen sailor costumes, dress, jacket, pantaloons. Jacket, knickers, dickey, tie. Tam-o'-shanter. DPI010 Dress, slip, pantaloons L15416 Boy's wardrobe (same style as L15414 on GB110S) LIGII7 Girl's Sunday frocks, 1908-20. Two styles. LUI90516 Underwear

### GBI30S. 13" (33cm)

Fits: CARLA (SI67) HANS/GRETCHEN (OED3025) JOHANN (SI55) INGE (S338) MEIN LIEBLING IV (S252) SHANNON II (S254)

Patterns: See GB13S patterns, plus CP4007 Inge dress, underwear









CP4005

DP1006

DPI0I0





L16117





LI5416

CP4004

LU190516

CP4007

GBI4SA 13.5" (34.25cm)

> Fits: DAISY ELMIRA (OZ007)

Pattern: LU190518 underwear (same style as L190516 on GBI0S) CP4010 Party dress and hat coming soon.



### GERMAN COMPOSITION BODIES AND PATTERNS

### GBI5S. 13.5" (34.25cm)

### Fits:

DIE SCHWESTER (S341) OLIVER (S881) NED (S46) Discontinued LITTLE LAUREN (S851) Discontinued LARGE ELISE II (SI6I) Discontinued

#### Patterns:

CP702 Boy's knickers, shirt

- CP703 Dress, slip, underpants
- CP704 Kate Greenaway-style dress with variations, underwear
- CP705 Hans/Gretchen sailor costumes: dress, jacket, pantaloons. Jacket, knickers, dickey, tie. Tam-o' shanter.
- L12617 Buster Brown suit with variations (same style as LI26I4 on GBI0S)
- LIGII8 Girl's Sunday Frocks 1908-1920. Two styles (same style as LIGII7 on GB13S)
- LU190518 Underwear (same syle as LU190516 on GB130S)
- LU192019 Boy's one-piece underwear "union suit" (same style as LU192013 on GBIIOS)



CP702





CP703

CP704

CP705

CP804





Fits:



DP1004

GB18S. 17.5" (44.5cm)

APRIL THE FLIRT (OED3014) Discontinued

CP804 1919s dress, slip, combination, hat

L12824 Coat with double cape and variations

DP1002 Marie dress, slip, pantaloons

style as on LI5921 on GBI6S)

LARGE QUEEN LOUISE (OED3021) Discontinued

DP1000 Dress with lace inserts, bonnet, slip, pantaloons

DP1003 Marguerite dress, jacket, pantaloons, hat (same style as

DP1004 Kathryn jumper, blouse-slip combination, pantaloons, hat

L14122 Lanvin pleated dress, 1916. (same style as on L14116 on

L15923 Heirloom party dress with variations, 1900-1920. (same

LUI90524 Underwear. (same style as on LI90516 on GBI3S)

LARGE ELISE (SI60) Discontinued

MEIN LIEBLING (SI4I)

KATHRYN (OED3013)

S&H GISELA (SI97)

Patterns:

on FB19S)

FB14S)



DP1002

L12824

LU190524



### GBI6S. 15" (38cm)

#### Fits:

K\*R 114 HANS/GRETCHEN (S029H) K\*R 117 MEIN LIEBLING II (S144) K\*R II6A HAPPY (S022H) CAPRI (MI02I) SWISS HEIDI (DAGMold) LITTLE JEN (\$820) Discontinued K\*R121 RUTH (S023H) Discontinued QUEEN LOUISE (S054) Discontinued

### **Patterns:**

CP1401 National costume: blouse, skirt, embroidered vest, slip, underpants

CP1402 Sweetheart dress and underwear.

- L13218 Boy's Russian and sailor suits with variation 1894-1901. (same style as L13222 on FB195)
- LI4II9 Lanvin pleated dress from 1916 (same style as LI4II6 on FBI4S)
- L15921 Heirloom party dress with variations 1900-1920.5

L16121 Girl's Sunday frocks 1908-1920. Two styles. (same style as L16117 on GB13S) LU190521 Underwear. (same style as LU190516 on GB13S)



CP1401



CP1402

L15921



### Fits:

MEIN LIEBLING (SI4I) SHANNON (SI96) HEUBACH POUTY BILLIE (S028H) S&H GISELA (SI97) MEIN NEUER LIEBLING ROSE (S199) LITTLE KARIN (OED3037) Discontinued

### Patterns:

CP851 Dress with lace insets, bonnet, slip, pantaloons

DP1005 Queen Louise dress, petticoat, pantaloons

- L12623 Buster Brown suit and variations (same style as L12614 on GB10S)
- LU192023 Boy's one-piece underwear, "union suit" (for L12623) (same style as L192013 on GB110S)
- L12824 Coat with double cape and variations (same style as on GB18S)
- L12924 High-waisted dress with guimpe/blouse and variations (to wear under coat)
- L15923 Heirloom party dress with variations, 1900-1920. (same style as on L15921 on GB16S) LS5 Leggings for L12824
- LU190527 Underwear. (same style as on L190516 on GB13S)

CP851









1.55



### **GERMAN COMPOSITION BODIES AND PATTERNS**

### GB21S. 20.5" (52cm).

Fits:

JDK MARILYN (S241) HARRIET (OED3031) BETTINA (S336) K\*R 117N ROSALIND (S195) JENNIFER (S818) Discontinued JASMINE (S827) Discontinued



DPI001

Patterns:

CP2004 Arielle dress, slip, drawers, from 1890s. (same as on FB21.5S)

- DP1001 Kate Greenaway dress, pantaloons, mob cap
- L12827 Coat with double cape and variations (same style as L12824 on GB18S) L12927 High-waisted dress with guimpe/blouse and variations (to wear under coat) (same style as L12924 on GB18.5S)
- L15927 Heirloom Party dress with variations, 1900-1920. (same style as L15921 on GB16S)

LS5 Leggings for L12827 (same as on GB18.5S)

DPI013 Turn-of-the-century winter costume: skirt, jacket, hat, muff, slip, underwear (same as on FB21.5S)



# S&H SUSAN (**S332**) KARIN (OED3076) Discontinued

Fits:





Patterns: CPI50I 1909-style dress, slip, drawers CPI502 Drop-waiteded dress, underwear for Susan (S332)

### **GB280S.** 27.5" (70cm)

GB23.5S. 23" (58.5cm)

Fits: LARGE SUSAN (S331)

Pattern: CP1550 Dress for Large Susan (S331)



CP1550

### LADY AND MARQUE COMPOSITION BODIES AND PATTERNS

Lady bodies (LB) are slim-waisted bodies for lady and fashion dolls. Fashion lady bodies (FLB) are recreated from antique leather bodies to save you the work of sewing and stuffing a leather body. Arms may be replaced with leather arms or covered in leather. Marque bodies (M) are taller child bodies for A. Marque and other dolls with authentic A. Marque hands.



### LBI3S. 12.5" (31.75cm)

Fits: ORIENTAL MISS CHI (SI36) E.J. FASHION (SI75) LADY PAMELA (S016H) PORTRAIT OF JEANNE (SI39)

CP1004 Shirt with bustle, jacket, petticoat, chemise, drawers, hat (see

CP1005 Japanese kimono, slip, underpants, wig, thongs CP1006 Chinese costume: kimono, pants, slippers

Patterns:



### LB190S. 18.5" (47cm)

Fits: SWEETHEART (DAGMold)



Pattern: CP1009 Jacket, skirt, blouse, underwear (see Sweetheart for photo)



Fits:

LBI5S. 14.75" (37.5cm)

Lady Pamela, SOI6H for photo)

STOBE (S026H) SMILING BRU IÍ LEONE (SI9I)

CP1001

Pattern: CP1001 Gown with drapery, bustle, slip, drawers





### LB195S. 18.5" (47cm)

Fits: SCHMITT LILY (SI 56) KATHRYN (OED3013) ASMINE II (S828) F.G. YVONNE (SI27) Discontinued APRIL THE FLIRT (OED3014) Discontinued LARGE QUEEN LOUISE (OED3021) Discontinued JENNIE (S819) Discontinued

### LADY AND MARQUE COMPOSITION BODIES AND PATTERNS



### LB205S. 19" (48.25cm)

Fits: FASHION JUMEAU (S357) LADY OLEVIA (OED3074) MLLE. LILIANNE (S325ST)

Pattern: CP1007 Dress, underwear (see Fashion Jumeau, S357 for photo) MI5S. 14.5" (37cm)

Fits: LARGE MARQUE (SI69)

**Patterns:** 

CP702 Pants, blouse (for photo see GB15S) CP703 Dress, slip, panties (for photo, see GB15S) CP706 Boy's summer afternoon suit (for photo see A. Margue, SI69) CP707 Girl's afternoon tea dress (for photo see A. Marque, S169)





CPIOOR

LSB13. 13" (33cm) Lady Surprise Body comes with complete assembly instructions and head to body connector.

Fits: Portrait of Jeanne (SI39) E.J. Fashion (SI75) Lady Pamela (S016H)

Pattern: CP1008 Blouse.





### MI45S. 14.5" (37cm)

Fits: LARGE MARQUE la (S372)

CP708 Costume coming soon



FLB16S. 15.5" (39cm)

Body comes with head to body connector and assembly instructions.

Fits: STOBE (**S026H**) F.G. MLLE. FLORENCE (SI34)





L13720

#### Patterns:

CP1003 Stobe costume: jacket, long skirt, bonnet, slip, chemise, pantaloons L13720 Worth Chateau ensemble from 1892: gown, petticoat, chemise-drawer combination.

### **BABY COMPOSITION BODIES AND PATTERNS**

Baby bodies have curved arms and legs and are jointed at the shoulders and hips. The shape of the hands and bodies varies, depending upon size. Measurements are approximate. BB = Baby Body.

### **BB6.5S.** 5" (12.75cm)



Fits: HILDA IV (S238) BONNET BABY (S256)

Pattern: LI3408 Tiny baby layette, complete







Fits: HILDA III (S237) ARTHUR (S42)

Pattern: DPIOII Long baby dress, bonnet, slip, diaper.

DPIOII

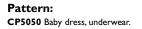
### **BABY COMPOSITION BODIES AND PATTERNS**

### BB8.5S. 7" (18cm)

Fits:

AM DREAM BABY (S219) Discontinued TWIRP (S3H) Discontinued







### **BB90S.** 8" (20.25cm)

Fits: JDK CHING (OED3023) EMERALD (S247) RUBY & JADE (\$257) HEUBACH CHARMER (S258) DREAM BABY (S219) Discontinued

### Patterns:

DP1009 Ching's Oriental Costume: jacket, pants, slippers

L14912 Baby dress, petticoat, shirt

L15212 Christening gown with yoke in two styles and petticoat. Instructions for tucks and French hand sewing

CP2000 Sailor costume (for photo, see Heubach Charmer S258)







BBII.5S. 9.5" (24cm)

Fits: ORIENTAL BABY (S079) HILDA II (234) HAPPY II (S242) Discontinued

### Patterns:

CP6002 Romper suit, jacket, bonnet, underwear CP6003 Three-piece Oriental pajamas, slippers L12012 Baby's long dress with front panel and variations with scalloped Bertha collar, petticoat. 1907-style

L15212 Christening gown with yoke in two styles and petticoat. (see BB90S for photo)









LI2012

### BB12.5S. 11" (28cm)

Fits:

H & S LOTTI (S346) HEUBACH POUTY BILLIE II (S37H) Discontinued WILLY (S844) - Discontinued LI'L HELGA (S842) - Discontinued



#### **Patterns:** CP6051 Romper suit, bib, hat, slippers, diapers. L15213 Christening gown with yoke in two styles and petticoat (same style as LI5212 for BB90S)



CP6051



### **BBI4S.** 12" (30.5cm)

Fits: K\*R 116A - HAPPY (S022H) HILDA (S20H) K\*R 121 - RUTH (S023H) Discontinued

Patterns:

CPI03 Boy's jacket, rompers, shirt

- CPI04 Hilda dress, bonnet, slip, underpants
- CP105 Smocked dress with two types of sleeves, slip, underpants, bonnet in two styles. Smocking instructions.
- L15216 Christening gown with yoke in two styles, petticoat (same style as L15212 for BB90S)







CP103

### BB155S. 12.5" (31.75cm)

Fits: IDK MARILYN II (S326) BILLIE (S028H) BRUDER ARGERLICH (S340)









CP3001

### **BABY COMPOSITION BODIES AND PATTERNS**

### BB165S. 15" (38cm)

Fits:

SFBJ POUTY TWIRP (S255)

### Patterns:

**CP5001** Short baby dress, slip, undershirt, underpants, bonnet **CP5002** Christening gown, slip, underwear, bonnet





CP5001



### BB17S. 14" (35.5cm)

Fits: JDK 257 MARILYN (S241) JUTTA (S52) Discontinued

### Patterns:

CP5001 Short baby dress, slip, undershirt, underpants, bonnet (for photo see BB165S) CP5002 Christening gown, slip, underwear, bonnet (for photo see BB165S)

### MODERN COMPOSITION BODIES AND PATTERNS

Modern bodies (MB) are perfect for many modern doll heads. Jointed at the hips, knees, shoulders, elbows. Three have unjointed arms and legs (MBI40S, MB925S and MB8S) with gently bent wrists and cute feet.

### MB8S. 8" (20.25cm)

Fits: JEANNIE (OZ002) BECKY (UC581) BROOKE (UC582) CHANTIELLE (UC580) TANYA (S829) Discontinued

CP2500 Dress, underwear

Alan/Alanna)

P033 Dress, chemise, panties (shown on Jeannie &

Patterns:





**MB160S.** 16" (40.5cm)

### Fits:

MOLLI (M1037) SUN-YI (M1038) ARUNA (M1041) SUSI (M1052) INGA (M1042) LITTLE ZELMA (M1006) SWISS HEIDI (DAGMold) ALEXIS (M1003) ELENA (UC605) WILLOW 22" (UC571) SAVANNAH (UC606) KISHUNA (DAG971) LITTLE JEN (S820) - Discontinued FRANZISKA (S856) - Discontinued

Pattern: CP2400 Dress



CP2400

### MB925S. 9" (23cm)

Fits: SAPPHIRE (M5001) CHERRETTE (S884) JEANNIE (OZ002) WILLOW I4" (UC572) HILARY 14" (UC558) DAWN (UC545)

Pattern: CP2601 Costume for Sapphire



MBI40S. 14" (35.5cm)

Fits:

ANGEL (S873) MAY (DAGMold) SWISS HEIDI ( DAGMold) CAPRI (M1021) TARA (UC603) HILARY 18" (UC557) LITTLE JEN (S820) Discontinued CAROLIN POUPEE (S845) Discontinued FRANZISKA (S856) Discontinued LITTLE LAUREN (S851) Discontinued





Patterns:

CP2301 Dress

CP2302 Winter suit

P029 Costume for Capri

CP931 Angel's dress, underwear

CP2301





P029

### www.seeleys.com

### MODERN COMPOSITION BODIES AND PATTERNS

### MB190S. 18.5" (47cm)

Fits: JASMINE II (8828) WILLOW 27" (UC570) JOLIETTE (UC590) SABINE (UC601) KALEEN (UC591) KATE (UC604) AIMEE (UC650) HILARY 24" (UC556) JENNIE (8819) Discontinued



### MB21.5WS. (LEFT) 21.5" (54.5cm)

Fits: JASMINE (S827) Discontinued JENNIFER (S818) Discontinued

#### Pattern:

CP2004 Arielle's dress, slip, drawers, 1890s style (same as on FB21.55) P007 School dress, slip, pantaloons for Annika (M1002)



MB21.5S. (RIGHT) 21.5" (54.5cm)

Fits: ANNIKA (M1002)

Pattern: CP2004 Arielle's dress, slip, drawers, 1890s style (same as on FB21.5S)



### MODBOD

Strong vinyl body that takes porcelain lower arms (mold for lower arms available).

### MODBOD14. 14" (36.5cm)

Lower arms mold: MA9003 Fits: GISELLE II (M1009) GOLDY (M1031ST) ANNIKITA (M1007) JASMINE III (M1024) SWISS HEIDI/PETER II (M1023) ZELMINA (M1025) ROBBIE (UC102) DEIDRE (UC101) FRANZISKA II (M1022) - Discontinued

### Patterns:

P013 Dress & Underwear P017 Country Dress & Vest P021 Jogging Suit P022 Girl suit, vest, pants P023 Shirt, vest, pants P035 Goldy Dress & Underwear









P021

P022 P023

P035



Patterns: MP55 Zelma's dress (shown on Zelma) P018 Giselle dress, body suit (shown on Giselle) P760 Tara's dress

### MODBOD20. MODBOD20LL.

### 20" (51cm)

ModBod20 needs porcelain lower arms and lower legs. ModBod20LL needs porcelain lower arms only.

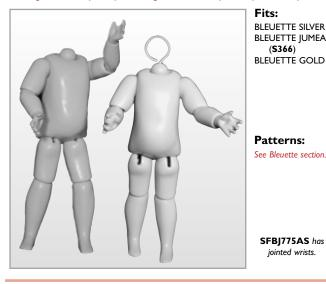
MA9001 Girl arms mold or MA9002 Young lady arms mold Lower legs mold: ML9001 Leg mold for ModBod20 only.

Fits: GISELLE (M1014) JASMINE II (S828) ZELMA (M1001) LITTLE ANNIKA (M1018) WILLOW (UC570) HILARY 24" (UC556)

# Toddler and SFBJ\* Bodies and Patterns

Reproductions of bodies used in Germany and France. Toddler bodies have joints at the hips and shoulders only. Arms are curved, legs are straight. SFBJ\* bodies have joints at shoulders, elbows, hips and knees. One of the SFBJ bodies has jointed wrists. Round little tummies. TB = Toddler body. SFBJ\* = French body. \*Acronym for Société Français de Fabrication de Bébé et Jouets

SFBJ775S. (LEFT) SFBJ775AS. (RIGHT) 7.75" (20cm)



Fits: BLEUETTE SILVER (S365) BLEUETTE JUMEAU (S366) BLEUETTE GOLD (S369)

SFBJ775AS has

iointed wrists.



### TB6.5S. 6" (15.25cm)

Fits: HILDA IV (S238) BRIDGET 222 GOOGLY (S412) JDK 185 AMANDA (\$329) IDK 178 STEPHEN/STEPHANIE (S330) KESTNER JOE/JOSEPHINE (\$327) KESTNER MEG (S328)

Pattern: L13909 Romper suit with three variations (for photo, see GB7S

### TB11.75S. 11" (28cm)

Fits: HAPPY II (S242) Discontinued





### TBI4S. 13" (33cm)

Fits: HILDA (S020H) HAPPY (S022H) HEUBACH POUTY BILLIE II (S037H) Discontinued

Pattern: See BBI4S body.

### TB145S. 14" (35.5cm)

Fits: HEUBACH POUTY BILLIE (S028H) BRUDER ARGERLICH (S340) JUTTA (S052) Discontinued

Pattern: CP106 Traditional German outfit pattern (for photo, see Bruder Argerlich, S340)





CP1201

### SFBJ9S. 8.5" (21cm)

Fits: BRUDER ARGERLICH II (\$360) TWIRP (S003H) Discontinued





CP313 Frank's shirt, pants, hat CP322 Boy's sailor suit, underwear, hat (see Bruder Argerlich, **S360** for photo)

L13912 Romper suit in three variations (for photo, see GB8S)

CP313 Frank's shirt, pants, hat (for photo, see SFBJ9S)

CP321 Angelica Bru dress, slip, bonnet, booties, diapers, rattle L13912 Romper suit in three variations (for photo, see GB8S)

CP316 Whistler romper suit (for photo, see GB8S) CP320 Frieda sailor dress, underwear

LI5414 Boy's wardrobe: straight pants, knickers, two short jackets, shirt (same style as L15314 on GBI10S)



CP314 School dress, underwear

L15414 on GB110S)

### SFBJ 10S. 9" (23cm)

Fits: ANGELICA BRU BEBE (S220) WHISTLER (SOIOH) FAYE (S027H) LITTLE GRUMP (S009H) Discontinued





CP314

L15413 Boys wardrobe: straight pants, knickers, two short jackets, shirt (same style as

LU192013 Boy's one-piece underwear, "union-suit" (for photo, see GB110S)

CP320

CP321



www.seeleys.com

### TBI6.5S. 15.75" (40cm)

SFB| POUTY TWIRP (S255) SFBI SANDY (S041H) Discontinued

Pattern: CPI20I Dress



Patterns:

### **BODY MOLDS**

### We have molds for every type of body: classic French, German, Lady, Baby, Toddler and Modern. Molds can be poured in porcelain slip or in Seeley's French Composition slip.

#### Legend:

Dolls marked with a star (\*) fit the body when cast in Seeley's French Composition Slip. Dolls marked with two stars (\*\*) fit the body when cast in either porcelain or composition. Dolls not marked fit the body when cast in porcelain only.

#### Note:

Each body is followed by a listing of appropriate head molds; head molds in parentheses are no longer available. Measurements indicated are for bodies cast and fired in Seeley's French Bisque® porcelain slip. Bodies are slightly larger when cast in Seeley's French Composition Slip. Composition slip is available in 1-gallon jugs.

### **GERMAN BODY MOLDS**

Bodies all vary slightly. All have jointed shoulders, elbows, hips and knees.



### ALB9606. 6.5" (16.5cm)

Comparable to **GB650S** composition body. Four molds, 10 lbs. Fits the Annettes: S327 |oe/|osephine\* S328 Meg\* S329 Amanda\* \$330 Stephan/Stephanie\*

CP1301 Regional costume: skirt, blouse, vest, slip, apron,

Comparable to **GBI3S** composition body. Five

Patterns: See Annette section

Pattern:

Fits:

SI55 Johann

(S820 Little len) (S880 Mary Ann)

SI67 Carla

drawers.

molds, 27 lbs.

OED3025 Hans/Gretchen



### ALB9201. 7" (17.75cm)

Five molds, 12 lbs. Fits: S042 Arthur S056 K\*R 101 Peter and Marie SI51 Mein Liebling III (S46 Ned) (SI 57 Tadeus)



### OED3012. 16.5" (42cm)

Comparable to GB18S composition body. Five molds, 75 lbs.

Fits: OED2013 Kathryn (SI60 Large Elise I) (OED3014 April the Flirt) (OED3021 Large Queen Louise)



### OED3071. 17.5" (45cm)

Comparable to the **GB18.5S** composition body. Seven molds, 57 lbs.

S028H Heubach Billie\*\* SI4I Mein Liebling\*\* SI96 Shannon\*\* SI97 Gisela\*\* S199 Mein Neuer Liebling-Rose\*\* (S819 Jennie) \$828 Jasmine II (S52 lutta) (OED3037 Little Karin)



### OED3035. 21.5" (55cm)

Comparable to GB21S composition body. Six molds, 121 lbs. Fits: S195 Rosalind S241 Marilyn S336 Bettina OED3031 Harriet



### ALB9313. 13" (33cm)

**OED3091.** 13" (33cm)

Comparable to GBI30S composition body. Five molds, 35 lbs.

Fits: OED3025 Hans/Gretchen\* SI55 |ohann\* S252 K\*R Mein Liebling IV\* S254 Shannon II\* S338 Inge\* Patterns: see GB130S in composition body section



### OED3058A. 16" (41cm)

Comparable to **GBI6S** composition body. Six molds, 63 lbs. Fits:

S029H K\*RII4 Gretchen SI44 Mein Liebling II (S23 K\*R 121 Ruth) (S37 Heubach Billie II) (S54 Queen Louise)



### OED3077. 23" (58cm)

Comparable to FB23.5S. Seven molds, 110 lbs.

Fits: S017 Jean Claude S075 Jumeau Arielle S332 S & H Susan II\*\* (OED3075 Karin)\*\*

#### www.seeleys.com

### FRENCH BODY MOLDS

French child bodies are bebe bodies jointed at shoulders, elbows, hips and knees.

### ALB9300. 5.5" (14cm)



Body mold for Petite series of dolls. Comparable to FB550S composition body. Three molds, 6 lbs. Fits: S347 Petite EJ S348 Petite AT S349 Petite Laughing Jumeau S350 Petite Bru S351 Petite Jumeau S352 Petite Jumeau Lyric S353 Petite Screamer S354 Petite A Marque S355 Petite Steiner Kahlie S356 Petite FG S358 Petite RD S359 Petite Oriental



### ALB9901. 15.5" (39cm)

Jumeau body mold with unjointed wrists. For Bru hands, use **A9192** arm mold. Comparable to **FB16JS** composition body. Five molds, 69 lbs.

Fits:

- **S59** Bru Shandele II **S80** Jumeau Arielle III\*\*
- SI26 Bru Colombine\*\*
- SI54 Paris Bebe Danielle II\*\*
- SI56 Schmitt-Lily
- SI66 RD Molinne III
- S171 H-Doll, Helene S180 Long Face Jumeau II\*\*
- S182 PAN S333 SFBJ301 Joy
- DAG Bebe Fleur
- DAG Swiss Heidi\* (S35 Miranda)
- (SI27 FG Yvonne)

### ALB9200. 7.5" (19cm)

S362 Petite PAN.

See Petite section

Patterns:



Bru type body mold for Milette series of dolls. Comparable to the **FB8S** composition body. Three molds, 16 lbs.

Fits: S087 AT Silver\*\* S088 RD Mora\*\* S091 FG Lana\*\* S092 E.J. Dollin\*\* S094 Bru Shandele IV\*\* S095 Jumeau Arielle IV\*\* S095 Steiner Kahlie V\*\* S152 A. Marque III\*\* S152 A. Marque III\*\* S188 Jumeau Lyric Milette\*\* S138 Bebe Charmant Milette\*\* (S090 Jumeau Lacie)\*\* (S150 Laughing Jumeau)\*\* Patterns: See Milette section



### OED3072. 17" (43cm)

Jumeau body with unjointed wrists. Comparable to the FB18S composition body. Five molds, 100 lbs. Fits: S031H AT Merilie\*\* S078 Jumeau Arielle II\*\* S081 Steiner Kahlie\*\* S129 EJ Simonne S153 Danielle I\*\* S179 Long Face Jumeau\*\* S18SST EJ Camille S193ST Chanelle II S335 Eden Bebe\* S164 RD Molinne

### LADY BODY MOLD

Simon & Halbig lady-type body. Jointed at shoulders, elbows, hips and knees.



### OED3075. 18" (46cm)

Slightly smaller than LB195S composition body. Six molds, 55 lbs.

Fits: \$080 Jumeau Arielle III \$154 Danielle II \$124 Danielle II \$141 Mein Liebling\* \$197 S&H Gisela\* OED3013 Kathryn OED3074 Lady Olevia \$166 RD Molinne III (\$819 Jennie)

### **BABY BODY MOLDS**

Baby bodies are bent-limb bodies with rounded tummies. Jointed at hips and shoulders.



### ALB9433. 6" (I5cm)

Baby Body Mold Comparable to the **BB6.5S** composition body.Three molds, 5 lbs.

Fits the Annettes: S238 Hilda IV\*\* S256 Bonnet Baby



### ALB9960. 8" (20cm)

Baby Body Mold Comparable to the **BB90S** composition body.Three molds, 25 lbs.

Fits: S247 Emerald\*\* S257 Ruby & Jade OED2023 Ching\*\*



### OED3043. 10-11" (25-28cm)

Baby Body Mold Comparable to **BBII.5S** composition body.Three molds, 44 lbs.

Fits: S079 Oriental Baby S234 Hilda II



### OED3066. 13" (33cm)

Baby Body Mold Smaller neck hole than **OED3069**. Jointed wrists. Slightly larger than BB14S composition body. Four molds, 83 lbs.

Fits: S022H K&R116 Happy\* S020H Hilda\*\* (S023 K\*R121 Ruth)\*\*



### OED3069. 13.5" (34cm)

Baby Body Mold Comparable to composition body **BB15S**.Three molds, 62 lbs.

Fits: S022H K\*R116 Happy S028H Pouty Billie\*

### TODDLER BODY MOLDS

Toddler bodies are bodies with side-slanted hip joints, shoulder joints, rounder tummies, and straight legs.



### ALB9427. 5" (13cm)

Toddler Body Mold

Fits: (S239 Hilda V) (S418 Heubach Elva) (S419 Googly Boy)



### ALB9439. 7" (17.75cm)

Toddler Body Two molds, 12 lbs.

Fits: (S439 Grace Drayton Girl) (S440 Grace Drayton Boy)



### OED3090. 5.5" (14cm)

Toddler Body Mold One mold, 30 lbs. Fits: OED3033 Moritz S168R Max



### ALB9412. 7" (17.75cm)

Toddler Body Mold Three molds, 11 lbs. Also available: Curved legs for baby version, order # L9412C.

Fits: S049 Henri\* S237 Hilda III\*\* S412 Bridget 222 Googly (S006H Peter and Marie) Pattern: L13909 Romper suit.

www.seeleys.com

### TODDLER BODY MOLDS (CONT.)



### ALB9100. 8" (20cm)

Toddler Body Mold French SFBJ body. Also jointed at elbows and knees. Four molds. 20 lbs.

Fits: **S008H** JDK 221 Little Googly (**S003H** Twirp)\*\*



### ALB9301.9" (23cm)

Toddler Body Three molds, 18 lbs. Fits: S010H Whistler S011H K&H Lorie S027H S & H I50 Faye S194 Robert S323 Kestner's Anita



### ALB9302. 10.5" (26cm)

Toddler Body Mold Side-slanted hip joints. Can stand on its own.Three molds, 23 lbs.

Fits: S010H Whistler S011H K & H Lorie S108 XI Girl S136 Miss Chi S158 Ingrid

### MODERN BODY MOLDS

Modern bodies are shapely and slip with unjointed elbows and knees.



### MALB3002. 6" (15cm)

Modern Body Mold Three molds,Wt. 10 lbs. Storybook body mold.

Fits: M3002 Molly M3003 Little Hanna



### ALB9008. 8" (20cm)

Modern Body Mold Comparable to **MB8S** composition body.Three molds, 15 lbs.

Fits: OZ002 Jeannie (S829 Tanya)



### MALB5001.

9.25" (23.5cm) Modern Body Mold Comparable to MB925S composition body. Three molds. 16 lbs.

Fits: M5001 Sapphire S884 Cherrette\*

### MALB5002.

**12" (30.5cm)** Modern Body Mold Four molds, 29 lbs.

Fits: M5002 Amber M1013 Little Swiss Heidi

### ALB9873.

I4" (36cm) Modern Body Mold

### Fits:

S873 Angel<sup>\*\*</sup> M1028 Li'l Kerstina S881 Oliver UC603 Tara UC557 18" Hilary UC620 Nicholas M1025 Zelmina M1025 Zelmina M1021 Capri M1021 Swiss Heidi II M1023 Swiss Heidi II May (DAG mold)<sup>\*\*</sup>

Patterns: P029 Capri costume pattern. CP931 Summer dress and underwear. CP2301 Dress and pinafore CP2302 Winter outfit

### MISCELLANEOUS MOLDS

### **EYE MOLDS**

Make round dolls' eyes by casting in porcelain. (Eye decals not avail-

able.)

**EYE10-12**, 8 eyes in mold, 10-12mm **EYE14-16**, 8 eyes in mold, 14-16mm **EYE18-20**, 8 eyes in mold, 18-20mm **EYE22-24**, 6 eyes in mold, 22-24mm **EYE26**, 4 eyes in mold, 26mm

### **TONGUE MOLD**

Make wobbly or stationary tongue for German, Modern or Baby dolls. Reference: *Doll Artisan*, Vol. 18, No. 2. Cast in porcelain, form in cernit, FIMO or Sculpey. Six sizes in mold. **TONG5** Tongue mold.

### PATE MOLDS

6 sizes 1.25" - 2.25" (3 - 5.5cm)

Make felt pates for your French and German dolls.
Instructions: French Dolls, page 50.
FP French Pates mold,
4 sizes 2.25" – 3" (5.5 - 7.5cm)
GP German Pates mold,



To cast (or press) porcelain teeth

for modern or antique dolls. Make a single tooth, a pair, four or up to six teeth. To make teeth, use with Deco Dip, plasticizer, mold scraper, Full Moon Galaxy Glaze (a white high-fire glaze), and lace tool.

Step-by-step instructions on www.seeleys.com or in Dollmaking April 2002, page 46-47.

SC335 Teeth Mold.Wt. 4lbs.

### PORCELAIN SLIPS

TO SEE ALL PORCELAIN SLIP COLORS IN COLOR, PLEASE REFER TO THE CEN-TERFOLD IN THIS CATALOG.

For 50 years, dollmakers and porcelain artists have used Seeley's porcelain slip to create the world's most beautiful pieces. We use only the finest ingredients. Our slip is thoroughly blended; then it undergoes a two-step filtration process to remove all impurities. Every batch of our porcelain slip is checked for viscosity and specific gravity, and we fire samples from every batch to make sure it meets our high stan-

Seeley's porcelain slip pours easily. It is strong in the greenware; it won't crack, even if left in molds overnight. An extended firing range makes for no-fault firing. Our slips fire to bisque that's free of specks



### **Casting Seeley's Porcelain Slip**

I. Stir well.

- 2. Use slightly damp molds. Spray or "mist" the inside of the mold with distilled water to dampen.
- 3. Band mold tightly and pour slowly and steadily against one side of the pour hole. Pour the slip all the way to the top of the mold, and then let it "shrink" a bit and top it off.
- 4. Check thickness of the casting at the pour hole to determine the right moment to drain.
- After the slip has reached the desired thickness inside the mold, generally 1/8" (2-3mm) thick, empty it back into its container slowly and continuously.
- 6. Leave the mold with pour hole down for additional draining. If you do not have a pouring table, let the mold rest slightly tilted on a stick. The amount of time your leave the casting inside the mold varies, but in most cases, the casting can be taken out within 20-60 minutes.
- 7. If a mold won't release the casting, don't force it. Leave it in a little longer, and then try again. Try lifting the back half of the mold first. Wait 5-10 minutes to give the greenware a chance to shrink further; then remove the other side of the mold. Let the back of the cast head or piece fall into your cupped hand. Don't wear jewelry or hand cream.

### Soft Firing Bisque for Dust-Free Cleaning

To clean your fired casting without producing dust, you should soft-fire your greenware to cone 018 (Approx. 1285°F to 1386°F, 697°C to 753°C). The Dust Free Cleaning technique considerably reduces health hazards in the handling of porcelain. (This technique is more fully explained in the Golden Key to Porcelain Dollmaking #GOLDKEY.)

### Kiln Sitter Operation:

Place a small cone 018 in the kiln sitter, set your kiln

on Low, and fire with peepholes open for one hour. Turn the temperature up to Medium, with peepholes still open, until the kiln shuts off automatically.

### **Controller Operation:**

General Information:

and beautifully translucent.

dards.

Set your controller to increase in temperature at a rate of 500°F (260°C) per hour until it reaches 225°F - 275°F (107°C - 135°C). Hold for 1-2 hours, then increase temperature at a rate of 500°F (260°C) per hour to 1300°F - 1450°F (704°C - 788°C). Witness cone 018 touching shelf.

After the soft-fired ware is cool, submerge in water and clean it while it's wet - you won't have a speck of dust. Refer to the "Casting, Cleaning and Firing" instructions (#GI4) for complete cleaning information.

### **Bisque Firing**

Kiln Sitter Operation: Fire on Low for 1-2 hours, peepholes open. Fire on Medium for 1-2 hours, peepholes open. (If pieces have been soft-fired, omit Low and start your kiln on Medium firing. Shut the lid and fire 1-2 hours. Then proceed to High.) Leave peepholes open. Set on High and fire until kiln sitter shuts kiln off.

**Seeley's Colored Porcelains** (such as Seeley's French Bisque) and Bone White and Lady White.

**Cone firing:** Use junior cone 6 in the kiln sitter. Use witness cones 5, 6, and 7 on the kiln shelf. After firing, cone 5 should be touching on the shelf, cone 6 should be bent to a 10 to 11 o'clock position and cone 7 should not have bent at all.

**Controller firing:** Set the controller to fire 500°F (260°C) per hour to 2000°F (1094°C). Then set controller to fire 100°F (38°C) per hour to 2185°F (1197°C). Final temperature range: 2170°F to 2190°F (1189°C to 1200°C).

### Seeley's White Porcelains

**Cone firing:** Use a junior cone 7 in the kiln sitter. Use witness cones 5, 6, and 7 on the shelf. After firing, cone 5 should be down hard, cone 6 should be bent from 10


o'clock position to touching the shelf, and cone 7 should have started to bend.

**Controller firing:** Set the controller to fire 500°F (260°C) per hour to 2000°F (1094°C). Then set the controller to fire 100°F (38°C) per hour to 2205°F (1208°C). Final temperature range is 2190°F to 2210°F (1200°C to 1210°C).

### China Firing:

(see china paint section)

The sitter cones and controller schedules used in firing your kiln will vary depending upon several variables: age of elements, condition of pyrometer and condition of thermocouple. Because of this, it is important to do test firings and keep a firing log to optimize your kiln firings and to get the best quality bisque possible.



This chip chart is available for purchase (#PORCHART).

# **China Paints**

Consistent Color is the hallmark of fine china paints, and no paints are more consistent than Seeley's. Years of research and experience have gone into our line of paints and media, and because they have been developed especially for dollmaking, they are paints that will give you superb results.

All china paints come in a dry granular form that you may mix with your choice of media (water or oil based). Paints are packaged in unbreakable plastic vials with screw lids (net wt. 3.5-4.5g). The alphanumeric code on the lid is the part number. Our entire line of doll colors is lead-free for your health. Colors are gloss (G), satin (S), matt (M), glitter (S) and decorative (D). Look for this letter in the part number to indicate type. To see all china paint colors in color, please refer to the centerfold in

this catalog. Made in the U.S.A.

For complete china painting and firing instructions, please order the Waterbase Technique<sup>™</sup> worksheet (**GI23**). For complete

Dimensional Doll Painting instructions, please order the "DDP Guidelines" worksheet (GIMI). GI = General Instructions.



Kiln Sitter Operation: All paints fire to a witness cone 018 (junior cone 017 in sitter). Set your kiln on MEDIUM for 15 minutes - .5 hour with peepholes open. Turn the temperature up to HIGH until kiln shuts off automatically. Be sure to use witness cones to check firing.

Controller Operation: Set your controller to increase in temperature at a rate of 1000°F (538°C) per hour until 1350°F - 1425°F (732°C - 788°C). Leave peep holes open until shut off. Be sure to use witness cones to check firing.

If china paint rubs off, fire I cone hotter  $(+40^{\circ}F \text{ or } 5^{\circ}C)$ 

If china paint is too glossy, fire I cone cooler (-40°F or 5°C)



### **Blush Pacs**

Seeley's offers two cheek china paint colors in a convenient 'pac'. Like a makeup compact, the paint is pre-mixed with a waterbased medium and ready to use with Seeley's "Complexion Collection" brushes for painting cheeks. Net wt. 8-10g. BPAC1 Cheek Blush china paint. (same as 25G) BPAC2 Ruby Cheek Blush china paint. (same as 26G)

### **Media**

Media are packaged in plastic or glass bottles, with screw lids. Some are available in I-ounce and I-pint sizes (PT = available in pint size). Water based media are in plastic squeeze bottles and oil-based media are in glass bottles.



### Ultra Fine Line Medium (1914 or

**1914PT**): Odorless medium for eyelashes and eyebrows, super smooth formula helps you paint delicate lines. Tinted yellow for easy identification. No clumping or blotching (you do not need to use Anti-Blotch with this medium)

### Line Medium (1910 or 1910PT):

Odorless, non-drying medium for fluid fine lines and strokes. Tinted lavender for easy identification.

### WATER-BASED MEDIA

Using water-based media with china paints has many benefits, including easy brush clean-up with water, fewer fumes during the firing and the ability to add water to paint mixture if needed. For more information, please order the "Waterbase Technique™" worksheet (**GI23**).

### Area Medium (1912 or 1912PT):

Odorless, drying medium for general painting and conditioning of bisque. More liquid and thinner than Line Medium. It will dry more quickly than Line Medium. Colorless.

Anti-Blotch (1913) : Slightly brownish liquid to mix sparingly with Line Medium to prevent blotching.

### OIL-BASED MEDIA

They consist of semi-thick liquids that are for general or detail painting.

### Brushing Medium

(**1900A** or **1900PT**) – open light oil for general painting and conditioning of bisque.

Mixing Medium (1903 or 1903PT) – semi-open, heavy oil for general painting.

**Tinting Oil** (1906) – closed, heavy oil for general painting and pouncing overall color.

### Pen Medium (1906A or

**1906APT**) – non-spreading oil for fine line painting.



Balsam of Copaiba (1908) – closed, extra heavy oil for building up color.

Lavender Oil (1917 or 1917PT)

 semi-open extra-light oil for thinning other oils or conditioning bisque.

Turpentine (1901) – for cleaning all brushes used with oil-based media. (this is not a medium to mix with china paint)



# **China Paint Kits**

Buy these great kits for beginner or advanced dollmakers. Use these to make reproductions of antique dolls, modern dolls, and figurines. Many of our kits include complete china painting instructions.



### **Beginner's Doll Painting Kit**

An exceptional quality and value; everything you need to start painting porcelain dolls.

 Kit contains four china paints: Onyx Black, Cheek Blush, Rose Red, Eyebrow #3, Copper; two water-based media: Area and Line; three brushes: Modern Lip, China Mop, Modern Liner; and tools: Feather knife, two Super Doll Sponges, palette knife, glazed tile, and a grit scrubber.
 BKIT2 Beginner's Doll Painting Kit.



### Dolls 4 Fun Brush & Tool Kit


Beginner kit. This kit is your key to success in making some of your very first dolls! We have taken great care in selecting the tools that you will need to use over and over again when you are creating your dolls. Brushes you will learn to use with ease and tools that will make cleaning your soft-fired greenware a snap.

Enclosed in kit<sup>#</sup>: Small Carving Tool (for cleaning) **ST03**, Double Ball Stylus (for cleaning) **ST05**, Feather Knife (for cleaning) **FEAKN**, Comfy Scrub (for cleaning) **CMFYSCRUB**, Pro Mop (for painting cheeks and overall wash) **SBR43**, Modern Lash (for painting eyelashes and fine lines) **SBR44**, Modern Lip (for painting lips and other small areas) **SBR30A**, Angular Shader (for shading color) **SBR31A**, Small Square Shader (for blending and shading color) **SBR01A**. Mini Green Clean (for cleaning detail areas) **SBR45**. **KTBR4FUN** 4 Dolls for Fun Brush & Tool Kit

\*Tools and brushes in kit may vary.

### Glitter Collection

Paint a sparkle on your doll to create energy and fun! Our new Glitter Collection will inspire you to create imaginative dolls and porcelain pieces. Eight lead-free colors for your palette. Available separately or as a kit. Kit includes all 8 colors, Line Medium, 2 Super Doll Sponges and instructions to paint the Antique Shoe (SC241) and how to use Deco Dip (DIP).



Lead-free colors include: Satin Pearl Glitter, Satin Pink Tourmaline Glitter, Satin Peridot Glitter, Satin Citrine Glitter, Satin Turquoise Glitter, Satin Sapphire Glitter, Satin Amethyst Glitter, Satin Aquamarine Glitter DDSKITI Glitter Collection Kit.



### **Dolls 4 Fun China Paint Kit**

Beginner kit. A great kit to start off your dollmaking career! We have taken great care in selecting the china paints that you will need to use over and over again when you are creating your dolls. Our latest medium, Ultra Fine Line, is easy to use for silky smooth application of color. All of the china paints are lead free for healthy dollmaking.

Enclosed Paints: Satin Black, Antique Ruby, Finishing Brown, Rosewater, French Manicure Pink, Manicure White, Pink Fawn Shadow, Cheek Blush, Ultra Fine Line Medium, Super Doll Sponge.

KTCP4FUN 4 Dolls for Fun China Paint Kit

### **China Paint Kits**



### The Jewel Collection

A selection of the boldest, brightest jewel tones in the decorator line of china paints. Perfectly suited for decorating porcelain jewelry, figurines, masks and other creative projects.

In addition to a detailed worksheet for completing your first project, the kit includes the following: Torrid Red, Cayman Blue, Wisteria, Pink Frosting, Lemon Drop, Tropical Blue, Green Apple, Champagne Sparkle, Ultra Fine Line Medium, three Super Doll Sponges, and a worksheet for the Charlotte figurine.

DDCPKITI Jewel Collection Kit



### Oil-Based Kit

Designed for beginner dollmakers who prefer china painting with the oil-based mediums.

Contains eight china paints: Celeste Blue, Antique Pompadour, Yellow Red, Chestnut Brown, Golden Brown, Satin Black, Manicure White, Onyx Black and Matter. Two oil based media: Brushing Medium and Pen Medium. General china painting instructions included.

BCPI Oil Based China Paint Kit



### **Decorative Arts & Parian Kit**

### for Figurines and Parian Dolls

**UPDATED** and with instructions on painting with the products enclosed and the Rochard Technique.

- Kit Includes: Liquid Bright Gold, Opal Luster, Gold Essence and Rochard Paste China Paint, Clear Glaze (4 oz.) and two sets of instructions (how to use Gold and Rochard paste and how to use Overglaze). Now comes in new pretty packaging. The Gold Essence replaces the Brush Cleaner in
- the kit. You can use the Gold Essence for cleaning your brushes (after using gold and opal) and also to thin your GOLD if you need to.

DKPD Decorative Arts & Parian Kit

### **Baby Collection**

"Complexion Collection" kit designed for painting baby dolls. Delicate, delicious colors perfect for projecting an air of softest innocence.A palette of colors in the cool range selected for enhancing the complexions of dolls cast in Pale Rose, French Bisque, Dresden and Naturelle porcelain slip. Includes a glazed tile, decal and instructions for applying decal. Includes a special jar with round sponge for blotting dry paint. Includes color worksheet and instructions for painting Ellie with the Baby Collection.



Lead-Free China Paints included: Petal Pink (156S), Dark Cherry (157S), Eyelash Brown (155G), Mahogany (14G), Shading Gray (146G), Lavender Mist (87G), Golden Blonde (144G), Russet (12G)

KTCPBABY Baby Collection China Paint Kit

### Ethnic Collection

"Complexion Collection" kit designed for painting dolls with darker complexions. Luscious colors bring to mind the rich skin tones of Africa, Jamaica, India and other exotic locales. A palette of both warm and cool colors selected for enhancing the complexions of dolls cast in Aztec Tan, French Chocolate, Mohican and Brown Velvet porcelain slip. Includes glazed tile, decal and instructions for applying decal to tile. Includes a special jar with round sponge for blotting dry paint. Includes color worksheet and instructions for painting Sabine in the Ethnic Collection.

Lead-Free china paint included: Miraja Glow (99G), Sheer Cinnamon (161G), Espresso (93G), Opulent Brown (136G), Mulberry Kiss (119G), Dusky Lilac (65M), French Chocolate Shade (118G), Satin Black (69S). **KTCPETHN** Ethnic Collection China Paint Kit



### China Paint Kits cont.

### **European Collection**

"Complexion Collection" kit designed for painting dolls with complexions kissed by the sun. A selection of earthy tones favored by top European doll artists. A palette of colors in the warm range selected for enhancing the complexions of dolls cast in Aztec Tan, California Sunrise, Golden Tan, India Gold and Naturelle porcelain slip. Includes glazed tile, decal and instructions explaining how to fire on decal. Includes a special jar with round sponge for blotting dry paint. Includes color worksheet and instructions of how to paint Annika in European Collection.

Lead free china paints included: Cappuccino Glow (107G), Apricot Shimmer (160S), Rosy Red Cheek Blush (143G), Eyebrow #8, Antique Mocha (127S), Eyebrow #4, Dark Brown (96S), Eyebrow #3, Copper (94S), Rich Henna Brown (16G), Bronze Glitter (159S). **KTCPEURO** European Collection China Paint Kit



### Egg & Lithophane Color Burst Kit

Comes with one time use sachets of all of china paint colors you need to paint the egg and lithophane, complete instructions for Egg (applying decal and china painting) and for Tea Rose Lithophane (history and china painting). Colors also great for painting the Candlelight Lithophane and Lithophane base.

KTCPEG Egg & Lithophane Color Burst Kit.

Purchase Egg (mold: SC270ST or bisque: PBISQ270), Tea Rose Lithophane (mold SC441 or bisque: PBISQ441) and Candlelight Lithophane (mold: SC442 or bisque: PBISQ442) and Lithophane base (mold: SC443 or bisque: PBISQ443).

### Gabrielle & Box Color Burst Kit

Make the 5" (12.5cm) bust Gabrielle or a porcelain box with jewelry attachments with the help of Seeley's new "Color Burst Kit". One time use sachets of all of china paint colors you need to paint Gabrielle and your box. Comes with complete instructions on casting, glazing, lace draping and china painting. Bonus: eight different glitter china paint sachets to give your porcelain pieces a fun look.

For added fun, use Seeley's Decorative Arts Kit for applying Opal Luster, Gold, Rochard and glaze (part DKPD).





KTCPG Gabrielle Color Burst Kit.

### Hansi Color Burst Kit

China paint the Heubach figurine Hansi with the help of Seeley's new "Color Burst Kit". One time use sachets of all of the china paint colors you need to paint Hansi: Bisq-Tone #7 Peaches 'N Cream, Classic Yellow Red, Ming Blue, Ebony Black, Eyebrow #1 Caramel, Eyebrow #2 Olive Brown, Ruby Cheek Blush, and Whipped Cream.

Comes with complete china painting instructions. **KTCPHAN** Hansi Color Burst Kit

Purchase Hansi mold (item SC275ST) or Hansi bisque (item PBISQ275) to make him.

### Heinrich & Henrietta Color Burst Kit

China paint the Heubach figurines Heinrich and Henrietta with the help of Seeley's new "Color Burst Kit". One time use sachets of all of the china paint colors you need to paint them: Bisq-Tone #2, Eyebrow #1 Caramel, Eyebrow #2 Olive Brown, Ebony Black, Ruby Cheek Blush, Classic Yellow Red, Igloo White, Fresh Celery, Palmetto, Meteor Blue.

Comes with complete casting, cleaning, glazing and china painting instructions. Purchase molds for Heinrich (item SC279ST) and Henrietta (item SC280ST) to make them. Optional: To spot glaze on them for added effect purchase Galaxy Glazes: Midnight Blue

(item GGLII3) for blue version or Carob Corona (item GGLI09) for brown version. KTCPHH Heinrich and Henrietta Color Burst Kit.



### BRUSHES

We offer a wide range of brush styles for the discriminating doll artist. Most of our brushes are specifically designed for porcelain doll painting and tested by our certified Doll Artisan Guild Instructors. Our brushes are made with top quality hair, seamless nickel ferrules or quills, and kiln-dried handles. Try them and see what a difference they make to your dolls.

### **DESIGNER LINE BRUSHES**

These are specifically designed for painting with the Waterbase Technique<sup>TM</sup>. Each brush is finely crafted, with a short handle that makes it very comfortable to use. Most brush handles are color-coded for easy identification.

### **Complexion Brushes**

Brush is for applying overall washes, cheeks and hair on modern and classic dolls. The bristles in these firmly-packed brushes are a blend of synthetic and natural capra hair, allowing them to perform both as absorbent mops and resilient pouncers. Once you have tried this, you will never go back.

SBR79 Mini SBR80 Small SBR81 Large

### **Contour Brushes**

These natural camel hair brushes, which are a custom-designed combination of filbert and mop, are ideal anytime you want to blend, shade or contour paint on doll faces or body parts. Excellent for Dimensional Doll Painting of modern dolls, but also an important tool for painting classic dolls. Use this brush to "over blend" for the final, perfect result. SBR84 Mini SBR82 Small

SBR83 Large

### **Brushes for Painted Hair**

The perfect brushes for painting hair on allbisque dolls, babies, and parians. When you load the brush the synthetic bristles separate, allowing you to paint fine streaks of color. A "must-have" for every dollmaker's brush collection. Instructions in *Dollmaking* magazine, June 2002. **SBR86** Large Hair Brush **SBR85** Small Hair Brush

### Lip Brush #I

Fine point for precise and smooth application of lips from edge to edge. Good coverage on rounded areas. Also for nose dots, eye dots and shaping. Synthetic bristles. Yellow tip on handle. **SBR19** 

### **Medium Area Brush**

For larger dolls – applying lip color, smoothing and shaping. Use to apply shadow above the eyes and to color iris. For pupil on larger dolls and eye dots. Good overall coverage for small and midsized areas. Synthetic bristles. Maroon tip on handle. SBR28

### Large Area Brush

Loads well, so large areas are covered with one stroke. For spot application and small dolls. Synthetic bristles. Pink tip on handle. SBR29

#### Eyelash Liner #I

Popular brush for tapered lashes and painting with an even load, place and pull rhythm. Good for lip accents and light accents on hands and feet. Synthetic bristles. Blue tip on handle. **SBR20** 

### Eyebrow Line #2

For sharp, thin brow lines. Useful for light colored feathering found on many modern dolls. Also works well for tapered long lashes on large dolls. Synthetic bristles. Green tip on handle. **SBR18** 

#### Accent Liner

For well-curved accent lines and lashes. Excellent for lid lines, finger nail outlines, and soft accents on fingers, hands, knees and feet. Also good for tiny brows on small, medium and large dolls. Superfine kazan squirrel hair bristles. Orange tip on handle. SRP22

### Eyebrow Brush #I

For small to medium eyebrows, especially French. Brush strokes will flow evenly as this natural brush does not need to be reloaded frequently. Pure Kazan squirrel hair bristles, soft and thin. Red tip on handle. SBR17

### **Super Brow**

Extra long, fine bristles. Especially developed for larger and longer brows, underbrows, and soft feathering of brows on early French dolls. Kazan squirrel hair bristles. Purple tip on handle. **SBR27** 


### Large China Mop #8

Large, soft brush for blending overall wash. Ideal for blushing cheeks on larger dolls. Natural bristles. Black tip on handle. SBR21A

SBRZIA

#### Small China Mop #5

Small, puffy, short mop for overall wash, cheek blush on medium and smaller sized heads. Light blending allows for an even coverage and a softer look at temples and forehead. Medium-gray tip on handle. SBR23





### **PRO SERIES BRUSHES**

Your value line from Seeley's brings you great quality at an affordable price. This value line is perfect for beginners and advanced dollmakers alike. The series is home to many specialty brushes that every dollmaker needs and complements our Designer Line in looks and application.

### Modern Lash

Synthetic liner perfect for fine line around the iris. On small dolls, use for pupils and upper and lower lash lines, and for the tear duct line along the lower lash line. SBR44

#### Pro Mop

Soft mop for blending overall wash color and cheeks on small to medium sized dolls. Soft pony hair bristles. SBR43

#### **Square Shader**

Medium length brush that will hold good reserve of paint yet maintain straight, sharp edge. Use to get color into mouth and body crevices. Blend out color so there is not a definite line where color begins and ends. Red sable bristles. #SBR01A Small #SBR02A Medium

### Angular Shader

Angled synthetic brush with bristles formed in even, angled edge. Ideal for smoothing lips and shading. Use same method for painting eyes on large dolls. **SBR31A** 

### Modern Lip Brush

Midsized, synthetic hair brush ideal for applying lip color to small and medium sized dolls. Use to apply shadow above the eye and to color the iris and pupil on small to medium dolls. Also for nose dots, shoes, socks, bows, ribbons and other clothing on all-bisque dolls. SBR30A

#### Stippler

Use for pouncing and setting color on any part of doll, giving an even, light application. Build up color. Also use to blend baby hair for a soft look. Ox ear bristles SBRIIA Small SBRI2A Medium

#### X-Fine Detail

Extra short, bristle. Small and manageable; idea for find dark line that rims the iris and upper and lower lash lines. Use also for painting small dolls and eye highlights. Use for light shadow in sclera just under eyelid. Red sable bristles. SREIDA

#### Filbert Blender

Brush with rounded corners. Ideal brush to blend colors so there is not a definite line where color begins and ends. Blend color on face – eyelid shadows, around nose, creases above lips and in china and ears. Use to blend and shade colors on the body (back of hands, fingers, top of feet, toes, ankles knees, elbows, buttocks, back, breasts and tummy). Red sable bristles. SBR29A Small SBR32A Medium

#### **Clean Up Brush**

Great new brush for cleaning up your china painting mistakes. Use for removing or shortening single eyelash and eyebrow strokes. Redefine lips and eyebrow shapes. Moisten in water, blot on lint free towel. Has a very fine tip to reach in for very detail clean up. Sable bristles, with a very fine tip for detailed clean up. SBR49

### PETITE SERIES BRUSHES

Painting small dolls? We have a "petite" solution. Whether you're making Petites, all-bisques, figurines or other small dolls, you need smaller sized brushes for painting delicate features. Short pink handles. Sold separately or in a kit with complete instructions!

SBR71 Petite Lip. SBR72 Petite Shader. SBR70 Petite Mop. KTBRP Petite Brush Kit (all three).

SBR71

SBR72

SBR70

### KwikClean Brushes

Each brush made of softest natural capra hair. Use when moistened with water. Pre-clean seams and imperfections in greenware in the leather hard stage in preparation for the final cleaning of soft-fired ware in the Dust-Free Technique. Great for making figurine greenware attachments. Comes in 6 sizes in singles or as a kit of 6. Instructions included in kit or on www.seeleys.com website.



(from top to bottom in photo)
SBR90 KwikClean Brush #1 (smallest)
SBR91 KwikClean Brush #2
SBR92 KwikClean Brush #3
SBR93 KwikClean Brush #4
SBR94 KwikClean Brush #5
SBR95 KwikClean Brush #6 (largest)
KTBRKC KwikClean Brush Kit

(all 6 brushes).

### GREEN CLEAN Brushes

These make cleaning soft-fired greenware a snap! The unique shape fits all of your cleaning needs. Brushes work well with eyes, toes, fingers, ears or any other crevice that needs shaping. They are filbert-shaped, stiff-bristle brushes on light-green handles. In four convenient sizes.



# BRUSHES (CONT.)

### **Ultimate Shaders**

Three sizes of tapered square shaders used for applying, blending and dry brushing china paint on dolls and decorative porcelain pieces of all shapes and sizes. Made of Kolinsky sable, which is the finest quality natural hair available, the brushes are extremely soft and absorbent, thus reducing streaking in the paint. The tips of the brushes are finely chiseled, giving you much more control of the placement of the paint and allowing you to reach into even the tiniest crevices. When used moist, the Ultimate Shaders are also excellent for cleaning up painting mistakes. All three sizes are must-have tools for the discriminating porcelain artist!

SBR52 Ultimate Shader/12 SBR51 Ultimate Shader/8 SBR50 Ultimate Shader/2

#### **Artist Gold Brushes**

This series of brushes uses state-of-the-art technology to mimic the absorbency of natural hair with the benefits of synthetic fiber. The three brush designs that you use the most are available in one introductory kit containing the Ultra Lash, a Best Brow and a Lip Definer. Brushes also available separately. Brushes have bronze colored handles with a gold tip. How-to article in Dollmaking Apr 2001 magazine.

SBR46 Ultra Lash. SBR47 Best Brow. SBR48 Lip Definer BGBRKT Artist Gold Brush Kit (3 brushes).

#### **Multipurpose Blender Brushes**

These taklon brush are perfect for all of the following uses: Cleaning greenware, staining composition bodies with stain, overall wash application, applying glaze, applying media to head, then wipe off excess with Super Doll Sponge. Buy separately or in a kit of 3 sizes

SBR105 Multipurpose Blender/2 (6mm wide) SBR106 Multipurpose Blender/6 (8mm wide) SBR24A Multipurpose Blender/12 (12mm wide) KTBRMP Multipurpose Blender Kit (all three brushes) Kit includes instructions.

#### **Round Taklon Brush**

Brush for cleaning greenware or soft-fired ware. Clean out eyes, ears and nostrils easily. Use also to paint and stain composition bodies.

SBR25A



### **BRUSH ACCESSORIES**

#### Wipe Out Tool

A fine tipped rubber tool used to remove fine lines of china paint. The soft-tip makes this a good tool for pieces that require a delicate touch.

### SBR16A

#### **Brush Traveler**

The best way to keep your brushes neat, clean and organized. Great holder for everyday use or to keep your brushes separated and easy to access during classes and seminars. Hinged holder lays flat and has a snap-on plastic cover for transport and storage.  $9" \times 5.5" \times 1" (23 \times 14 \times 2.5 \text{cm})$  (Brushes in photo sold separately.) **#BT** 

#### **Rest-A-Brush**

If you've ever experienced the frustration of having your brushes roll off the table while you're painting, you'll love our Rest-A-Brush. Handy size and shape keeps as many as six brushes within easy reach and bristles up. Made of non-skid rubber. A very inexpensive, must-have tool! (Brushes in photo sold separately.) **#RAB** 



#RAB

### **CASTING SUPPLIES**



Casting Kit





Slip Thinner

Deco Dip





**Rubber Bands** 



For complete casting instructions, please order the "Casting, Cleaning and Firing Greenware" worksheet (GI4).

#### **Casting Kit**

Fabulous kit for casting porcelain or stoneware slip. Great for beginners and advanced casters.

Includes: sponge, scalpel, mold duster, mold scraper, I-ounce slip thinner, I-ounce separator, strainer, white taklon brush, two KwikClean brushes, stirring stick and complete casting instructions. Comes in handy re-closable case.

KTCAST Casting Kit.

#### **Deco Dip**

Dip silk flowers, cotton lace, cotton yarn in Deco Dip and attach to your favorite porcelain piece (like Rosalinda!). This 'dipping porcelain' is the same color as Lady White and can be attached in the greenware or soft fired ware stage. Use it for all sorts of add-ons.

Comes with complete instructions. See Rosalinda article in the June 2001 Dollmaking for complete information. DIP Deco Dip (1 pint jar).

**DIP4** Deco Dip (1 4-oz. jar). **DIPG** Deco Dip (1-gallon jug)

#### **Slip Thinner**

Perfect for controlling the consistency of slip in applications where a thinner slip is desired or to rejuvenate thickened slip. Can be added with water in small amounts directly into slip and mixed thoroughly. SST04 Seeley's Slip Thinner, 4-ounce.

Packaged in 4 oz. plastic squeeze bottle with a spout.

### Plasticizer

Thick, clear liquid that mixes with porcelain slip to create a pliable, porcelain-like clay. Comes in 4 oz. (118ml) plastic jar **PLAST** 

### **Rubber Bands**

Band mold pieces together during casting. Comes in 1-lb. (.45kg) box. **RUBND3** 3" (8cm) **RUBND5** 5" (13cm) **RUBND7** 7" (18cm) **RUBND9** 9" (23cm)

### Feather Knife

Finest cut-out and greenware cleaning tool. Also for cutting and shaping eye sockets. **FEAKN** 

### Mold Cleaning Tool

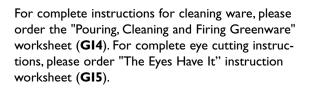
For cleaning porcelain slip off molds and to help loosen the spare.
PLASTL

PLASI

### **Greenware Duster**

Soft bristles for gently cleaning inside of molds and dusting greenware and porcelain without scratching surface **ST21** 

### **CLEANING SUPPLIES**



### TOOLS

**Doll Finger Tool:** for cleaning fingers and toes and making earring holes – **ST16** 

Small Universal Cleaning Tool: Sharp, flat tool on one end and curved blade on other end for smoothing seamlines, trimming eye cuts and removing wax and glue. – ST23

Small Detail Carving Tool: Curved blade to provide very sharp cutting point. – ST03

Lace Tool: Sharp needle on one end and curved blade on other end. For lace draping, greenware clean-out and making stringing holes for small allbisque dolls.- ST04

Double Ball Stylus: Inscribing and re-detailing ware. ST05

### **Comfy Scrub**

Top-quality scrubber for Dust-Free greenware and composition cleaning. Use both sides: rough side for cleaning, smooth side for polishing. (3/package) CMFYSCRB Comfy Scrub.

### Stoneware & Porcelain Cleaning Kit

Tools for cleaning porcelain or stoneware. Kit includes Feather Knife (FEAKN), Synthetic Sponge (SPONGE5), Comfy Scrub (CMFYSCRB), Grit Scrubber #220 (DSCRUB), Flat Synthetic

Brush (SBR24A). SKIT Stoneware & Porcelain Cleaning Kit

### **Bisque Sander**

"Spot<sup>"</sup> sander for smoothing imperfections on porcelain bisque. (3/package) **BSAND** Bisque Sander.

### **Eye Bevelers**

#### by Master Eye Beveler

Each beveler has a gritty polishing surface designed to make reaming and beveling eye sockets and arm holes easily. Works on wet or dry pieces. Also available with oblong and triangle shaped heads for beveling arms, leg and neck holes.

- Comes in 16 sizes, measured in millimeters (4-34mm)
- Round Eye Bevelers: E4 E34
- EOM Oblong beveler
- ETS Small Triangular Beveler
- ETM Medium Triangular beveler
- ETL Large Triangular Beveler
- EB Eye Beveler Brush
- **DP** Diamond Perfector: Fine diamond tip on slender golden handle to take out imperfections, touch-up and etching.
- ESET I Complete Set: Includes 15 sizes of bevelers, from 4mm to 32mm. Comes in handy vinyl bag.
- ESET2 Starter Set: Set of 6 eye bevelers, sizes: 12-22mm. Comes in carrying case.

### Mini Hole Cleaner


Cone shaped scrubber used to clean soft-fired ware. Used in arm holes, shoulder plate holes, leg holes and much more. **HOLEI** 



Tools



Comfy Scrub



Stoneware and Porcelain Cleaning Kit





Mini Hole Cleaner

**Bisque Sander** 

Eye Beveler

### CHINA PAINTING SUPPLIES



Super Doll Sponges



Dolly Dough



Synthetic Sponges




Glazed Tile



Small Pallet Knife



Lint Free Towel



**Blushing Jar** 



**Doll Master Head Lupe** 



Grit Scrubber



**Brush Traveler** 

For Media information, please see page 50. To see china paints, please refer to centerfold in this catalog.

#### **Super Doll Sponges**

Awesome sponge that you need over and over again while china painting. You can't do without this sponge. Long lasting. Seeley's Super Doll Sponges<sup>™</sup> are top quality, lint-free sponges for:

- 1. applying overall wash to bisque.
- appling media to bisque
   removing excess media and paint
- 4. applying cheek color.
- **SDS4** Super Doll Sponge (4/package)

### Synthetic Sponge

Universal sponge used for general cleanup. **SPONGE5** 

### **Dolly Dough**

Keadable dough can be shaped to a fine point to wipe out even a single stroke. Also can be used as as shaping tool to achieve the finest edges on lips and brows. Re-usable. **DOUGH2** Dolly Dough, comes in small plastic box.

#### **Glazed Tile**

Six inch (15cm) smooth surface, good for mixing china paints. Easy to clean. GT6

### Small Pallet Knife

Excellent for grinding and mixing china paint and media. Also for patching greenware.

#### **Lint Free Towel**

Towel to use during china painting to keep surfaces dust free and to use with Complexion Connection tinting technique. Package of 12. **WIPER** 

### **Grit Scrubber**

The most commonly used scrubber for polishing porcelain bisque. An overall sander used after bisque firing and before china painting for a smooth, sleek surface to paint on. 220 grit. **DSCRUB** Grit Scrubber.

### **Blushing Jar**

Small plastic jar with sponge for storing blushing color dry. See Complexion Connection tinting technique for how to incorporate this into your china painting. **CONTBJ** Blushing Jar

#### **Brush Traveler**

The best way to keep your brushes neat, clean and organized. Great holder for everyday use or to keep your brushes separated and easy to access during classes and seminars. Hinged holder lays flat and has a snap-on plastic cover for transport and storage. 9"  $\times$  5.5"  $\times$  1" (23  $\times$  14  $\times$  2.5cm) **BT** Brush Traveler. (Brushes not included)

#### **Doll Master Head Lupe**

Magnifying lens for close-up work, such as painting, and miniature work. Ultra light weight design, adjustable with Velcro headband, which provides comfort and a quick fit. Can be worn over glasses. DMHLUPE

### FIRING SUPPLIES

### **Firing Sand**

Fine sand for porcelain high firing. Normally used as a fine dusting of sand on the kiln shelf, so that porcelain pieces can shrink without warping during the high-fire. Re-usable, no pre-firing required. Wt. 3 lbs. (1.35kg.) Warning:Wear protective mask when using. FRSAND Firing Sand, 1 quart.

### **Kiln Gloves**

Heat-resistant gloves protect your hands from burns. Safely handle hot, slippery ware. Washable. Will not stain. Pair. **KLNGLOV** Kiln Gloves.

### **Doll Caddy**

Holds body parts, allowing kiln space to be used more efficiently. Fifteen different pieces can fit on the caddy at one time. Three points keep it from tilting. **DOLLCADDY** Doll Caddy

### **Porcelain and Blanket Prop**

A fibrous material used to support porcelain greenware (or soft-fired ware) during firing. Only use during porcelain (high) firing. Reusable. Comes as fluffy 'cotton-ball' type (PORPROP) or flat, blanket type (BLPROP). Blanket type may be cut with a scissor to fit. **BLPROP** Blanket Prop, 12" x 18" (30 x 46cm) blanket **PORPROP** Porcelain (fluffy) Prop, 8 oz.

### Pyrometric Cones By Orton

Junior cones are designed to be placed in a kiln sitter in a kiln. Junior cones control the temperature at which the kiln turns off. Witness (or self-supporting) cones are placed on shelf as a back up to understand how the kiln fired. Seeley's recommends using witness cones in all kilns, even electronic kilns to ensure a proper firing. Cones come in 019, 018, 017, 016, 06, 05, 04, 5, 6, 7

**SRB** box of junior cones, 50 cones/box

**SSB** box of large cones, 25 cones/box

(Junior cones are the 4 small cones in the middle of the photograph, witness cones are the 5 larger cones on the outside of the photograph.)

### **Hydrated Alumina**

Fine powder-like material for porcelain firing. Normally used as a fine dusting on the kiln shelf, so that porcelain pieces can shrink without warping during the high-fire. Use dry on shelf. May be reused. I or 3 lb. bag. HYALUMI Hydrated Alumina, I lb. bag HYALUM3 Hydrated Alumina, 3 lb. bag.

### **Kiln Wash**

Protective coating for kiln bottom and shelves. Mix with water and brush on. KILN5 Kiln Wash, I-pound bag (.45 kg.)

### **Firing Separator**

Use on greenware or soft-fired ware. When firing a porcelain, earthenware or stoneware piece with a lid or base - you can fire them together with this firing separator coated onto the two touching pieces. This will keep the two pieces from fusing during the firing. Will also ensure that the pieces will fit together after bisque fire. Works perfectly at any firing temperature. Packaged in 4 oz. plastic squeeze bottle with a spout. **SESEP4** Firing Separator, 4-oz. bottle. Also available in a case of six: **SESEPCS** 



Firing Sand



Doll Caddy



Pyrometric Cones



Kiln Gloves



**Porcelain Prop** 



Hydrated Alumina



Firing Separator

### **ASSEMBLY SUPPLIES**

### **Elastic**

High quality elastic needed for stringing bodies. Comes in packs of 10 yards (9m)

- EL17 1/32" (.5mm) diameter. For all-bisque dolls
- EL15 1/16" (1.5mm) diameter. For all-bisque dolls
- 3/32" (2mm) diameter. For all-bisque dolls EL13
- 5/32" (4mm) diameter. For small dolls 5.5" 8.75" (14cm-22.25cm) bodies ELII
- (including FB8S, GB8.75S) EL9 3/16" (5mm) diameter. For medium dolls, 8" - 16" (20.25cm - 40.75cm) bodies (including FLB16S, LB13S, LB15S, GB13S)
- EL7 7/32" (5.5mm) For large dolls, 13" - 28" (33cm - 71cm) bodies (including GB16S, GB15S, MB140S, MB160S)

### **Doll Stands**

Sturdy steel construction, cushion-coated wire arms and durable, light-grov finish

light-grey	nnish
ltem	Fits doll sized
DS3.5	3.5" - 6" (8 - 16cm)
DS6.5	6.5 – 11" (16 - 28cm)
DS8S	8" – 14" (20 - 36cm). Slim waist
DSI2	12" – 20" (30 - 51cm)
DS14S	14" – 22" (36 - 56cm). Slim waist
DS16	16" - 26" (40 - 63cm)
DS16X	16" - 26" (40 - 63cm). Extra wide waist.
DS24	24" – 26" (61 – 90cm)

### **Body Stains**

Non-firing paint used to brush on composition doll bodies to complement Seeley's popular skin-tone porcelains. Apply to painted or unpainted composition bodies. Clean up with water. 4 oz (118ml) or 1-pint (450ml) jar. For pint, add "P" to item number.

SNI	Seeley's French Bisque
SN6	Brown Velvet
SN9	Oriental
SN19	French Chocolate
SN21	American Bisque
CNI22	Aztoc Tan

- ztec Ian
- **SN26** Naturelle

Red Nail stain (2.5oz/74ml)\* **SN50** \*not available in pint

### **Nichrome Wire**

Wire used for neck hooks and all-bisgue doll assembly. Kiln safe.

NICH16 Nichrome wire for medium size dolls, 10 feet (3m) NICH24 Nichrome wire for small and all-bisque dolls, 10 feet (3m)

### Stringing Clamp

Stainless steel stringing clamp. An invaluable tool for holding elastic tight and in place during body stringing. Also great for adding Deco Dipped pieces onto porcelain. SCLAMP

### Eye Wax

Temporary wax to hold eyes in place during setting. Comes in re-sealable round plastic jar. EYEWAX



### **Eye Setting Tool**

Great tool to hold eye during insertion into eye socket. ST15



### **Rest-A-Brush**

If you've ever experienced the frustration of having your brushes roll off the table while you're painting, you'll love our Rest-A-Brush. Handy size and shape keeps as many as six brushes within easy reach and bristles up. Made of non-skid rubber. A very inexpensive, must-have tool!



### **Buckram Wig Cap Material and** Instructions

Customize a buckram wig cap to fit your doll's head perfectly. Simply wet it, shape it and hand sew mohair locks to it. One package of tan buckram contains enough to make a wig cap for one large doll or 2-3 smaller dolls, depending upon the head measurements.



Illustrated step-by-step instructions on how to form wig cap included.

> Circumference 6.625" (16.5cm)

8.25" (21cm) 9.25" (24cm)

11.25" (28.5cm)

12.25" (31cm)

13.5" (34.5cm)

15" (38cm)

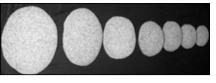
17.5" (45cm)

Material size: 18" x 16.5" (46cm x 42cm)

WCAP Buckram Wig Cap Material. (This will replace our sized wig caps (WCAP7-16).

### **French Cork Pates**

Cork pates that meet your every demand for dollmaking. Made of soft cork, making it easy to pin on the wig and to cut to size with a knife or a pair of scissors. An additional flat piece in the



size of the pate is included with each pate. Just cut this flat piece to the exact shape of the opening in the head and then glue it on to the bottom of the pate. Let it dry and voila, you now can firmly fit the pate into the head and it will not slide in any direction. It becomes optional whether or not to glue the rim of the pate to the porcelain rim on the head.

### Comes in 8 different sizes:

ltem #	
PATEI	
PATE3	
PATE4	
PATE5	
PATE6	
PATE7	
PATE8	
PATE9	

Length x Width 2 x 1.75" 2.5 × 2.25" 3 x 2.75" 3.75 x 3" 4 x 3.25" 4.5 x 3.75" 5 x 4.25" 5.75 x 4.75"



### SOFT-FIRED BISQUE KITS

These kits will make your dollmaking easy and fun. The complete kit not only includes the soft fired porcelain pieces, but also includes all of the instructions you need to complete your doll!



Christinne complete kit: SFBISQ370

### **COMPLETE KIT INCLUDES:**

- I. Soft-fired ware
- 2. Workbook (2 pages) and color worksheet (1 page). Complete how-to instructions.
- 3. China paints need to paint her one small sachet bag of each color.
- 4. The Eyes Have it (eye cutting step-by-step) instructions.
- 5. Body pattern (Susi only)
- 6. Dress Pattern
- 7. Complete accessory and supply list.

### SIMPLE KIT INCLUDES:

- I. Soft-fired ware
- 2. Workbook (2 pages) and color worksheet (1 page). Complete how-to instructions.
- 3. The Eyes Have it (eye cutting step-by-step) instructions.
- 4. Complete accessory and supply list.



Susi complete kit: SFBISQ1052



Christinne complete kit: SFBISQ370 Christinne simple kit: SFBISQ370NOK

# More kits to come!



Susi complete kit: SFBISQ1052 Susi simple kit: SFBISQ1052NOK

### INSTRUCTIONS, WORKSHEETS AND BOOKS

### **Casting, Cleaning and Firing Instructions**

Covers casting, dust-free cleaning, and firing porcelain greenware. Black and white. 4 pages.

### Eye Cutting Techniques:



### The Eyes Have It by Sheryl Williams.

Booklet on how to cut out eyes from soft fired porcelain greenware. Illustrates three different methods and the tools you need to accomplish perfect cut out eyes. Short painting guide for Annika included.

Black and white. 8 pages.

### Waterbase Technique™

This totally updated booklet includes details on china paints listed by use, medium, brushes use, and a painting guide for overall wash/tint, cheeks, contouring, eyelid blush, eyelashes, eyebrows, painting hair, lips and simple painted eyes. Black and white. 10 pages. Great for beginners! G123

-	-
ADD INC	P NORT
NR SMARS	0.00.0179
Carden State	1008/029rvs
EXCLOSER	D.S.E.
SMOOTH STATE	1750 Januar
MURD-	Wolf-server and
Self-gram	(EASE)
501225	(WESTAN)



### Dimensional Doll Painting™ Technique

Booklet with detail instructions for painting with the Dimensional Doll Painting technique.

Black and white. 4 pages.




**Painting Worksheets** 

For information on how to paint a specific doll, please refer to the worksheet reference in the description of the doll in the Mold section of this catalog. Worksheets illustrate the doll in color (for reproductions of antique dolls, the antique doll is shown in close-up), include a complete list of supplies needed to make the doll, give a short history (antique dolls), and include full china painting instructions. Many have detail drawings of facial details. For a free, complete index of the worksheets that are available, please inquire.

### Worksheet Series 3

by Karin Buttigieg and Pamela Lembo

This complete package of worksheets for 10 beautiful German dolls will change your dollmaking forever. Extensive instructions take you through pouring, preparing, and firing greenware. You'll learn the nitty gritty of painting in the Waterbase Technique. Painting charts and color illustrations offer the finest antique German dolls (*Little Star, Carla, Kathryn, Karin, Harriet, Miranda, Faye, Hans/Gretchen, Peter/Marie* and *Ruth*). WRKSHT3



### Worksheet Series 4 by Karin Buttigieg

This set of worksheets will help you to make perfect recreations of ten of the very finest French bebes: E.J. Camille, Bru Shandele, RD Moline, H-Helene, C. Steiner, Schmitt Lily, F.G. Yvonne, SFBJ Twirp, SFBJ Suzanne, and B.F. Fleur. Same format as the Third Series, with updated in-depth information about Dust-Free Cleaning and the Waterbase Technique for china painting.

Illustrated with close-ups of antique dolls in color. **WRKSHT4** 

### Worksheet Series 5

by Doll Artisan Guild Instructors A collection of ten favorite dolls: K\*R 117n Rosalind, Hilda, allbisque Sarah, mechanical Olympia, K&H Lorie, Baby Stuart, S&H Ingrid, Averill Baby, F.G. Claudette, Phenix Bebe. Antique dolls to paint from, complete instructions. General instructions on the Waterbase Technique have been updated.

In book form, with perforated pages for easy separation. WRKSHT5



### **Beautiful Dolls Made Easy**

by Helen Schaeffer A must have book for any dollmaker. Complete, step-by-step techniques for making three dolls. Featured are a sleeping baby, a beautiful modern doll with allporcelain body and a reproduction

of a popular antique German doll.You'll learn wellproven, successful techniques for porcelain slip casting, dust-free cleaning, firing, china painting in the easy Waterbase Technique and doll assembly. Also included are detailed instructions on making a mohair wig and

dressing the dolls. 74 pages, color illustrations

### BDME

BIZ2

### More Business in Dolls By Rolf Ericson

This book provides you with a step-by-step guide to running your own doll studio. Chapters focus on Business Fundamentals, Growing

Your Business, Operating Your Business, and Business Climate. A must for any doll studio. 76 pages.



### **Recreating Bisque Dolls**

Beautiful new book on recreating French dolls. Porcelain dollmaking instructions, history of French dollmaking and over 60 large color photos of Mrs. Koseki's reproductions. In English and Japanese.

80 pages. This is Mrs. Koseki's fourth

book. She is a D.A.G. Doctor of Dollmaking, Millie winner and a pioneer of porcelain dollmaking in Japan.

RBD

### **Sculpting Little People I**

### by Rolf Ericson

Detailed and completely illustrated step-by-step sculpting of an entire family by NIADA artist, Faith Wick. Learn to sculpt grandma and grandpa. In addition to the sculpting, also covers china painting of the porcelain dolls. 48 pages. SLP1



SCULPTING

LITTLE PEOPLE

### Sculpting Little People 2

by Rolf Ericson How to sculpt a young man and woman, child and baby. Also covers mold making, doll business and doll competition. A complete guide for the original doll artist. 80 pages. SLP2



### Gold Key to Porcelain Dollmaking

A condensed "bible" for the modern porcelain doll maker. Chapters on greenware preparation, including the Dust-Free cleaning method, china painting with



Waterbase Technique, instructions and color suggestions for Dimensional Doll Painting (DDP), general instructions for stringing a composition body-a technical reference for the porcelain doll maker. The handbook for the Doll Artisan School of Dollmaking. Black and white. 16 pages. GOLDKEY



### **Pattern Index**

Seeley's has hundreds of patterns available for its dolls. Patterns are shown on many of the dolls throughout the catalog.

Patterns that fit on composition bodies are shown in the composition body section of this catalog (there are some that are shown with the dolls). Patterns that fit on allbisque dolls are shown in that section, Patterns that fit China & Parian dolls are shown in that section.

If the pattern you are looking for is not listed, please check on-line or call us for information.

PART #	DESCRIPTION PA	CE #
BCP02	Dress & Body (S214)	IS
BCP12	Lady Marta Body, Jacket, Skirt,	10
DCI 12	Hat, Slip, Underwear (S072)	14
BCP20	My little Princess Body, Dress,	
20.20	Bonnet, Diaper	32
CP103	Boy Suit (BB14)	41
CPI04	Hilda Dress, Bonnet (BB14)	41
CP105	Smocked Dress (BB14)	41
CPI06	Traditional German Outfit	12
CP210	Elise Folk Outfit (GB7)	36
CP211	Peter/Marie Bavarian (GB7)	36
CP302	Dear Googly Dress (GB8)	12
CP303	Dear Googly Boy's Suit (GB8)	36
CP313	Boy Suit, Old Hat (SFBJ9)	44
CP314	Faye School Dress, (SFBJ10)	44
CP316	Whistler (GB8, SFBJ10)	36
CP320	Sailor Outfit (TB10.5)	44
CP321 CP322	Dress & Outfit (SFBJ10)	44
CP322	Bruder Argerlich's Sailor Suit, underwear, hat	12
CP323	Bleuette Silver wardrobe	12
CP324	Bleuette Jumeau Dress	5
CP325	Bleuette Gold dress and smock	5
CP401	Lyric Outfit (FB12)	33
CP402	Bru Coat Dress (FB12)	33
CP403	Stobe French Dress (FB12)	33
CP407	Dress, Underwear, Hat (FB10, FB12)	33
CP408	Bru Dress & Slip (FB12)	33
CP409	Bretelle Dress (FB12)	33
CP410	Dress & Underwear (FB12)	33
CP450	Bretelle Dress (FB10)	33
CP451	Pauline's Dress &	
	Underwear (FB10)	33
CP452	Nina's Dress & Bonnet (S320, FB10)	33
CP501	Dress &Slip (FB14)	34
CP503	French Dress W/Tucks (FB14)	34
CP505	Dress, Petticoat (FB14)	34
CP506 CP507	Bretelle Dress (FB14) Fr. Dress Drop Waist (FB14)	34
CP508	Bebe Charmant Costume (FB14)	7
CP592	Johnny-Jump-Up Shirt,	
0.0/2	knickers, underwear	21
CP602	French Dress & Hat (FB16)	34
CP603	French Dress, Costume (FB16)	34
CP604	Boys Suit (FB16)	34
CP606	Costume For Pan (FB16J)	34
CP607	Dress, Slip FB16 (S333)	34
CP702	Pants & Blouse (M15, GB15)	38
CP703	Dress, Slip, Panties (M15)	38
CP704	Dress, Underwear (GBI5)	38
CP705	Sailor Costume (GB15)	38
CP706	A. Marque Suit (M15)	6
CP707 CP804	A. Marque Dress (M15) Dress, Hat & Slip (GB18)	38
CP851	Dress (GB18, GB18.5)	38
CP908	Smocked Dress, Drawers, 6.5" dolls	22
CP914	Little Beth's Dress	21
CP919	Dress/Underwear (S453ST/S478ST)	
CP920	Robie Christening Gown, 7" doll	21
CP921	Fairy Costume	31
CP925	Bluebell Dress, for 6-7.5" dolls	20
CP926	Bluebell Fitted Dress, for 6-7.5" dolls	s 20
CP928	Eve's Wedding Gown	30
CP931	Angel Dress & Underwear (MB140)	30
CP932	Primrose wardrobe	20
CP933	Jumeau Outfit (S425ST), 5.5" dolls	22

PART #	DESCRIPTION PAG	GE #
CP934	Sweet William Costume (S461)	23
CP938	Honeysuckle Dress, Bloomers,	
	Hat, 5" dolls	22
CP942	Sarah Crocheted Dress	23
CP943	Iris Dress (S465)	21
CP944	Edelweiss Dress	23
CP945	Belladonna Costume (S473)	20
CP946	Faberge Dress (S474ST)	20
CP947 CP948	Periwinkle Wardrobe (S475ST)	20
CP948	Petite French Frock, underwear, shoes (FB550)	9
CP949	Pintucked Dress, underwear	
	(S453ST, S468ST, S477ST)	22
CP950	Gem Boy's suit & girl's dress	21
CP951	Snowdrop dress, bonnet, etc	23
CP1001	Dress, Slip, Drawers (LB15)	39
CP1003	Stobe Costume (FLB16)	40
CP1004	Fashion Costume (LB13)	15
CP1005	Kimono Costume (LB13)	39
CP1006	Chinese Costume (LB13)	39
CP1007	Dress, underwear (LB205)	15
CP1008	Blouse for Surprise Body	40
CP1009	Sweetheart Dress (LB190)	15
CPI104	Milette Dress, Slip, Drawers (FB8)	8
CPI201	Dress (TB16.5S)	44
CP1202	Petite Wardrobe (FB550S)	9
CP1301	Elise Folk Outfit (ALB9201)	49
CP1401	German Girl Outfit (GB16) Dress, underwear (GB16)	38 38
CP1402 CP1501	German Dress (GB23.5)	38
CP1502	Drop Waist Dress (GB23.5)	39
CP1550	Dress (GB280, S331)	39
CP1601	French Dress (FB24)	35
CP1650	Queen Elizabeth Costume (FB230)	35
CP1701	Dress, Underwear Apron (GB8.75)	36
CP1702	Dress, Underwear (GB8.75)	36
CP1801	Die Schwester Sailor dress,	
	underwear, hat (GB105)	12
CP1901	Norwegian Costume (GBII)	12
CP1903	Dress, slip, drawers (GBIIS)	37
CP2000	Charmer Sailor Costume	
	(BB90/GB110)	12
CP2001	French Dress, Underwear (FB21.5)	35
CP2002	Claudette Dress, Slip, Hat (FB21.5S)	35
CP2003	Jean Claude Outfit (FB21.5)	35
CP2004	Arielle Dress (FB21.5/MB21.5)	35
CP2005 CP2006	Solange Dress and underwear Christinne Long Waisted Dress	2
CI 2000	(FB21.5S)	3
CP2301	Dress (MB140, ALB9873)	42
CP2302	Winter Suit (MB140,ALB9873)	42
CP2400	Lauren's dress (MB160)	42
CP2500	Dress, Underwear (S829, ALB9008)	42
CP2601	Sapphire Costume (M5001)	42
CP3000	Dress, Underwear (GB12)	37
CP3001	Long Christening Gown (BB15)	41
CP4004	Regional Costume (GBI3)	37
CP4005	Dress/Underwear (GB13)	37
CP4006	Dress/Underwear (GB13)	37
CP4007	Inge Dress & Underwear (GB130)	37
CP4008	Johann & Hans Outfit (GBI3)	37
CP5001	Short Baby Dress (BB17S)	42
CP5002	Jutta Outfit (BB17)	42
CP5050	Baby Dress, Underwear (BB8.5)	41
CP6002	Romper Suit (BB11.5)	41
CP6003	Oriental Baby Pajamas (BB11.5)	19

ormation.		
PART #	DESCRIPTION	PAGE #
CP6051	Romper Suit (BB12.5)	41
CP6500	Drop Waist Dress (FB17S)	15
CP6501	Underwear (FB17S)	34
CP8001	French Sailor Dress & Underwea	
	(FB19)	35
CP9003	Annette's Dress (GB650)	
CP9004	Boy's Colonial Costume (GB650)	10
CP9005	Annette's Coat and accessories	
	(GB650)	10
CP9006	Annette's Dress and underwear	
00007	(GB650)	10
CP9007	Suit & Vest (GB650)	36
DCP08	Farmer's Family pattern	25
DPI000	Dress (GB18)	38
DPI001	Dress (GB21)	39
DP1002	Dress (GB18)	38
DP1003 DP1004	Marguerite Outfit (FB19, GB18)	35
	Kathryn Outfit (GB18)	
DP1005	Queen Louise Dress (GB18.5)	38 37
DP1006 DP1009	Sailor Costume (GB13) Oriental Costume (BB90)	41
		37
DPI0I0 DPI0II	Dress (GB13) Baby Dress (BB7.5)	40
DP1013	Costume (FB21.5, GB21)	35
INTREFIL	Genevieve Costume (FWB14)	36
L11611	Milette Frock (FB8)	
L11612	Frock & Petticoat (FB10)	33
L11615	Frock & Petticoat (FB12, FB12)	33
L12012	Baby's Dress & Petticoat (BB11.5	
L12522	Cut-Away Jacket, Dress (FB19)	35
L12522	Buster Brown (GB10)	36
L12617	Buster Brown Suit (GB15)	38
L12623	Buster Brown Suit (GB18.5)	38
L12824	Coat/Cape (GB18, GB18.5)	38
L12827	Coat/Cape (GB21)	39
L12924	Frock, Blouse (GB18, GB18.5)	38
L12927	Frock, Blouse (GB21)	39
LI3116	Gibson Girl Bride for 16" doll	15
LI3118	Gibson Girl Bride for 18" doll	10
	(same style as L13116)	15
L13218	Boy Russian & Sailor Suit 18-20"	
	(GB16)	38
LI 3222	Russian/Sailor suit (FB19)	35
LI 3405	Baby Layette, 5" doll (see L13408	) 40
LI3408	Baby Layette, 8-10" doll (BB6.5S)	40
LI 3720	Worth Costume 20" (FLB16)	40
LI 3909	Romper 9-11" Dolls (TB6.5)	36
L13912	Romper 12-14" Dolls	36
L14116	Lanvin Dress (FB14)	34
L14119	Lanvin Dress (FB16)	34
LI4I22	Lanvin Dress (FB19, GB18)	35
L14526	Princess Dress (FB18)	35
L14528	Princess Dress (FB21.5)	35
LI4710	Milette Wardrobe 10" (FB7)	8
L14912	Baby Dress, Petticoat, (BB90)	41
LI5212	Christening Gown (BB11.5)	41
LI52I3	Christening Gown (BB12.5)	41
LI5216	Christening Gown (BB14)	41
LI5320	Dress With Variations (FB16J)	34
LI5322	Dress With Variation (FB17)	34
LI5323	Dress With Variation (FB18)	35
L15413	Boys Wardrobe (SFBJ10)	44
L15414	14" Boys Wardrobe	37
L15416	16" Boys Wardrobe	37
L15815	1890's Dress (FB12)	33

# Pattern Index cont

PART #	DESCRIPTION	PAGE #
L15817	1890's Dress (FB14)	34
L15819	1890's Dress (FB16)	34
L15921	21" Heirloom Party Dress (GB16	) 38
L15923	23" Heirloom Party Dress	38
L15927	27" Heirloom Party Dress	39
L16117	Girl's Sunday Frock (GB13)	37
L16118	Girl's Sunday Frock (GB15)	38
L16121	Girl's Sunday Frock (GB16)	38
LSI6	Boots (FB16J,FB17,FB18)	34
LS5	Leggings - 3 sizes	38
LU188022	Underwear 22-24" (FB19S)	35
LU190116	Gibson Girl Lingerie for 16" doll	15
LU190118	Gibson Girl Lingerie for 18" doll	
	(same style as LU190116)	15
LU190516	Underwear (GB13S)	37
LU190518	Underwear (GB15S)	37
LU190521	Underwear (GB16S)	38
LU190524	Underwear (GB18S)	38
LU190527	Underwear (GB18.5S)	38
LU192013	Boys Union Suit 13-15"	37
	Boys Union Suit 19-21" (GB15)	38
LU192023	Boys Union Suit, 23-25" doll	
	(see LU192013)	37
MP15	Parian Costume (S612, S615)	17
MP16	Parian Costume (S610, S611, S613	3) 17
MP17	Parian Gown and Underwear (S6	,
MP18	Baby Dress (S209)	18
MP24	My Princess Pram suit	32
MP25	Lingerie for 16" Fashion	14
MP26	Fashion Dress (use with BP50 bo	dy) 14

Part #	DESCRIPTION	PAGE #
MP25	Lingerie for 16" Fashion	14
MP26	Fashion Dress (use with BP50 bo	dy) 14
MP33	Smiling Bru Gown and Underwea	r 14
MP34	Underwear (FB14S)	34
MP40	Hanna Dress & Underwear	29
MP45	Nina's Travel Costume (S320)	13
MP46	Estella Evening Gown	28
MP47	Cherry Ripe Costume	28
MP54	Oliver's Costume	28
MP55	Zelma's Dress (M1001)	27
MP57	Small Parian Gown	17
MP58	Small Parian Gown	16
MP63	Lady Stanhope Dress (S629)	14
MP65	Eleanor's Costume	28
MP67	Nymphenburg Lady Dress	16
MP201	Lambert Costume (FMB14)	10
MP203	Nutcracker Costume (FMB14)	10
MP204	Alice Costume (S633)	16
MP205	Gibson Girl Dress, underwear	
	(BP96)	16
MP207	Marika Dress, Boy's suit, Underwe	ear 13
MP209	Pincushion for half dolls	24
P001	Poppet Wardrobe	31
P002	Poppet Knitted Outfit	31
P003	Poppet Knitted Sleeve Outfit	31
P004	Nick Playsuit, Shirt, Hat	30
P007	Annika Dress	30
P009	Vito-Organ Grinder Costume	29
P013	Dress & Underwear (ModBod14)	43
P017	Country Dress & Vest (ModBod1	4) 43

PART #		PAGE #
P018	Giselle Dress & Body Suit	27
P021	logging Suit (ModBod14)	43
P022	Girl Suit, Vest, Pants (ModBod14)	43
P023	Shirt, Vest, Pants (ModBod14)	43
P026	Himself Suit	29
P028	Kerstin Dress	29
P029	Capri Costume (M1021)	42
P030	Kerstina Dress	29
P031	Li'l Kerstina Dress	29
P032	Harte Suit, Cloak, Underwear	28
P033	Dress, Chemise, Panties (OZ002)	31
P034	Molly Storybook Outfit	30
P035	Goldy Dress & Underwear	
	(ModBod14)	43
P036	Eve Party Dress	30
P037	My Princess Boy/Girl Outfit	32
P038	Eve Peasant Dress928	30
P039	Nick Boy/Girl Outfit	30
P043	Little Hanna Jumper suit/sandals	29
P044	Rachel dress & underwear	27
P045	Roslyn dress	27
P046	Ellarose dress, vest, underwear, boo	ots 26
P047	Ellarose Indonesian Costume	26
P048	Sun-Yi Japanese Kimono	26
P049	Sun-Yi Chinese dress, underwear	26
P050	Little Greta costume: 2 Girl's	
	costumes, one boy's costume,	
	underwear, hat	26
P05 I	Susi Dress and underwear	26

# **China Paint Index by Application**

LIPS	
------	--

LIPS	
49G & 9IS	Yellow Red
52G	Rose Red
73G	Whispering Rose
98G	Melonberry Kiss
100G	Miraja Kiss
119G	Mulbery Kiss
1295	Pompadour Red
1385	Antique Ruby
141G	New Rose Red
156S	Petal Pink (for babies)
157S	Dark Cherry(accent color, use with Petal Pink)

### CHEEKS

25G	Cheek Blush
26G	Ruby Cheek Blush
70G	Sangria Blush
102G	Miraja Cheek
143G	Rosy Red Cheek Blush

### **OVERALL WASH**

19G	Bisq-Tone #1 Creamy Rose
20G	Bisq-Tone #2 Raspberry
21G	Bisq-Tone #3 Apple Blossom
24G	Bisq-Tone #6 Peachberry
72G	Bisq-Tone #7 Peaches 'N Cream
77G	Rosewater
97G	Body Glow (for French Bisque)
99G	Miraja Glow (for India Gold)
103G	Malibu Glow
	(for California Sunrise)
106G	Lotus Blossom Glow
	(for Lotus Blossom)
107G	Cappuccino Glow
	(for French Chocolate)
114G	Naturelle Glow (for Naturelle)
117G	Aztec Glow (for Aztec Tan)
120G	Brown Velvet Glow
	(Brown Velvet)
121G	Bisq-Tone #9 Cranberry
131G	Angel Glow (for Pale Rose)

132G	Bisg-Tone #1000 Classic French
132G	Bisq-Tone #2000 Classic French
136G	Bisq-Tone #8000 Opulent Brown
139G	Bisq-Tone #4000 Honey
1370	(for ethnic dolls)
140G	Georgia Peach Glow
000	(for Georgia Peach)
NAILS	
109G	French Manicure Pink
110G	Manicure White
CONTOUR/SH	
65M	
84G	Dusky Lilac Pink Fawn Shadow
84G	French Chocolate Shade
87G	Lavender Mist
146G	Shading Gray
160S	Apricot Shimmer
	(for Aztec Tan and Naturelle)
161G	Sheer Cinnamon
	(for darker porcelain colors)
BLUE EYES	
4G	Celeste Blue
7G	Teal Blue
8G	Slate Blue
74G	Sapphire Blue
75G	Indigo
83G	Deep Purple
87G	Lavender Mist
1285	Adriatic Blue
145G	Midnight Blue
GREEN EYES	
79G	Shimmering Moss
39G	Dark Avocado
42G	Shading Green
42G	

### **EYEBROWS & HAIR & BROWN EYES**

LILDIOWSA	
12G	Russet
14G	Mahogany
16G	Rich Henna Brown
17G	Chestnut
18G	Smoky Topaz
62G	New French Gold
86S	Eyebrow #2 Olive Brown
93G	Eyebrow #7
94S	Eyebrow #3 Copper
95S	Eyebrow #1 Caramel
96S	Eyebrow #4 Dark Brown
127S	Eyebrow #8 Antique Mocha
130S	Eyebrow #9 Golden Brown
137S	Eyebrow #10 Finishing Brown
144G	Golden Blonde
EYELASHES	
69S	Satin Black
155G	Eyelash Brown

	Satin Black
G	Eyelash Brown

# ROCHARD

IG	Rochard Paste

### BLACK

2G	Onyx Black	
69S	Satin Black	

# Mold Index by Doll Name

Ітем #		PAGE	ITE
S169	A Marque I	<u>6</u>	S85
SI52	A Marque III (Milette)	8	S66
\$372	A. Marque la	6	
OZ002	Alan/Alanna	31	S37
S626	Alexandra	17	SI2
M1003	Alexis*	32	
S633	Alice	16	S0 I
S522	All-Bisque Baby DHD	25	M7
S329	Amanda (Kestner)	10	MI
S321	Ana (Kestner)	12	S44
S873	Angel	30	OZ
M1005	Angelica*	32	M4
S220	Angelica Bru Têteur*	2	S15
S323	Anita (Kestner)	12	
S611	Ann Rost	17	S15
S551	Anna DHD	25	
S636	Annabell	16	M20
MI001	Annika	30	S00
MI007	Annikita	30	S61
S632	Antonia*	17	S09
S075	Arielle (Jumeau)	3	S67
S078	Arielle II (Jumeau)	3	S34
S080 S095	Arielle III (Jumeau)	3	
5095	Arielle IV (Jumeau, Milette)	8	S36
S042	Arthur (Heubach)	• 	S62
MI041	Aruna (Nissen)	26	S02
S615	Augusta Victoria	16	OE
SC300	Axel*	32	SI7
S517	Baby DHD	25	S46
S209	Baby Gloria	18	S46
S207	Baby Stuart	19	\$33
DAG970	Bebe Charmant	7	DA
S343	Bebe Charmant Milette	8	S34
S339	Bébé Français (Jumeau)*	4	518
SI 18	Bébé Louvre (Jumeau)	3	S62
S473ST	Belladonna	20	
\$336	Bettina (B. Schmidt)*	13	MI
M6001ST	Billie & Bobbly Bumbles	32	S45
S028H	Billie (Heubach)*	13	S41
\$369	Bleuette Gold (S.F.B.J.)	5	S24
S366	Bleuette Jumeau	5	OE
S366	Bleuette Silver (S.F.B.J.)	5	S63
S457ST	Bluebell (S & H)	20	S55
S256	Bonnet Baby (Rechnagel)	) 18	S85
S324	Breveté (Bru)	2	SII
S412	Bridget		S47
	(Louis Wolf & Co.)*	23	S87
S661M	Brigitte		S47
	(Mechanical, Jumeau)	10	S35
S340	Bruder Argerlich		MI
	(Heubach)	12	S02
S360	Bruder Argerlich II		S67
	(Heubach)	12	S65
S458ST	Buttercup (Kestner)*	23	S50
S259	Bye-Lo (G. Putman)*	19	S46
S519	Bye-Lo DHD	25	S50
SI85ST	Camille (Jumeau)	3	S50
S253ST	Camille II (Jumeau)	3	S25
MI017	Candy Streetkid*	32	S41
MI021	Capri*	32	S50
S509	Carl DHD (K*R)*	25	
S665M	Carl Gustaf (F.G.)*	10	
S167 S846	Carla (Kestner)*	13 32	SI9
S846 S039H	Carolin Bebe*	32	
S039H S345	Celeste (Steiner)	4	MI
S246	Celine (A.T.)		MI S50
SI92ST	Century Baby (Kestner)* Chanelle (Steiner)*	4	S85
S192ST S193ST	Chanelle II (Steiner)*	4	0E
MI016	Charlie Streetkid*	32	
S258	Charmer (Heubach)	12	S02
S884	Cherrette	28	S02
		20	002

	Molu muc	
<u>Ітем #</u>		AGE
S854	Cherry Ripe	28
S662M	Christina Mechanical	
	(H. Alexandre)*	10
S370	Christinne (Jumeau)	3
SI26	Circle Dot	-
0120	Colombine (Bru)*	2
S018		7
	Claudette (F.G.)	
M7002ST	Coco (Monkey)	29
MI015	Connie Streetkid*	32
S447	Cupid*	23
OZ007	Daisy Elmira (Kestner)	13
M4001ST	Daisy Garland*	32
S153	Danielle-Paris Bébé	
	(Danel & Cie)*	7
SI 54	Danielle II-Paris Bebe	-
	(Danel & Cie)*	7
M2003	Danru	32
		12
SOOIH	Dear Googly (Kestner)	
S612	Deborah	17
S093	Désirée (A.T.)*	5
S671M	Desiree (Jumeau	
	Mechanical)	10
S341	Die Schwester (Heubach)	12
S361	Die Schwester II	
	(Heubach)	12
S620	Diedra	17
S092	Dollin (Jumeau, Milette)	8
OED3046	Dream Baby (A.M.)	19
SI75		14
	E.J. Fashion (Jumeau)	
S469ST	Edelbud (Heubach)	23
S468ST	Edelweiss (Heubach)	23
S335	Eden Bébé (F & B)	7
DAG000	Eleanor	28
S344	Elita (Kestner)	11
S188	Eliza*	15
S622	Elizabeth	
	(C.F. Cling & Co.)	16
M1035	Ellarose (Nissen)	26
S453ST	Elsbeth (Heubach)	23
S418	Elva (Heubach)*	23
S247	Emerald (K*R)*	19
	( )	
OED3080	Emilie	24
S63 I	Emma's Hat Gibson	16
S558	Ernst DHD	25
S857	Estella	28
S112	Estelle (Bru)*	2
S476ST	Ethel Rosebud	22
S870	Eve	30
S474ST	Fabergé	20
\$357	Fashion Jumeau	15
MI004	Fawn*	32
S027H	Faye (S & H)*	13
S672M	FG Mechanical	10
S655	Fifi and Carmen Half dolls	
S500	Five Figures DHD*	25
S464ST	Forget-Me-Not	22
S201	Four Figures DHD*	25
S507	Four Figures DHD*	25
S25 I	Garnet (A.M.)*	19
S416ST	Gem (Kestner)	21
S504	Gibson Girl DHD	
	(Kestner)*	25
S186	Gibson Girl II (Kestner)*	15
S197	Gisela (S & H)*	13
MI014	Giselle	27
M1009	Giselle II	27
MI03IST	Goldy*	32
S503	Gretchen DHD (K*R)*	25
S855	Hanna	29
OED3025	Hans/Gretchen	
	(Glass Eye) (K*R)*	13
S029H	Hans/Gretchen (K*R)	П
S022H	Happy (K*R)*	19
•	TT7 X 1 7	

<u>Iтем #</u> M4004	NAME F Harte	28
S558	Helen DHD	25
S171	Helène (AM Halopeau)	6
S173	Helène II (AM Halopeau)	
SI74	Helène III (AM Halopeau	
S049	Henri (Heubach)*	13
S466ST	Hey, You! (Heubach)*	23
S020H S234	Hilda (Kestner)	18 18
S234 S237	Hilda II (Kestner) Hilda III (Kestner)	18
S237	Hilda IV (Kestner)	18
OZ001	Himself	29
S462ST	Honeysuckle	22
M1042	Inga (Nissen)	26
\$338	Inge (Kestner)*	13
S158	Ingrid (S & H)*	13
S465ST	Iris (Kestner)	21
S828	Jasmine II*	32
S017 OZ001	Jean Claude (F.G.)* Jeannie/Alan	7 31
S610	Jenny Lind	17
S550	lo DHD*	25
\$327	Joe/Josephine (Kestner)	10
S155	Johann (Heubach)	П
S480ST	Johnny-Jump-Up	21
\$333	Joy (S.F.B.J.)*	6
S334	Joy II (S.F.B.J.)*	6
S025H S408	Julie (Steiner)	4
5408	June Coquette (Heubach)*	13
S081	Kahlie (Steiner)	4
S99	Kahlie V Milette (Steiner)	-
M2001	Kata*	32
OED3013	Kathryn (S & H)*	13
M1026	Kerstin	29
MI027	Kerstina	29
S404ST	Kestner Baby (Kestner)	21
S650	Ladies with Hats	24
S651 S110	Lady and Googly	24 14
S026H	Lady Jumeau Lady Jumeau Stobé	14
S637	Lady Lavender	16
SI37	Lady Margaret	15
S072	Lady Marta (Kestner)	14
OED3074	Lady Olevia (S & H)	15
S016H	Lady Pamela (Kestner)	15
S629	Lady Stanhope	14
S091	Lana (F.G., Milette)	8
S331	Large Susan (S & H)*	13
SI9I SI90	Leone II Smiling Bru Leone Smiling Bru	14 14
MI028	Li'l Kerstina	29
S470ST	Li'l Tough*	23
S181	Lilette (Schmitt)*	7
S156	Lily (Schmitt)*	7
S847	1:	32
	Lisbeth*	
S074	Liselotte (Heubach)*	13
M1018	Liselotte (Heubach)* Little Annika	30
M1018 S403ST	Liselotte (Heubach)* Little Annika Little Beth (Bru)	30 21
M1018 S403ST S558	Liselotte (Heubach)* Little Annika Little Beth (Bru) Little Ella DHD	30 21 25
M1018 S403ST S558 S008H	Liselotte (Heubach)* Little Annika Little Beth (Bru) Little Ella DHD Little Googly (Kestner)	30 21 25 12
M1018 S403ST S558 S008H M1034	Liselotte (Heubach)* Little Annika Little Beth (Bru) Little Ella DHD Little Googly (Kestner) Little Greta (Nissen)	30 21 25 12 26
M1018 S403ST S558 S008H M1034 M3003	Liselotte (Heubach)* Little Annika Little Beth (Bru) Little Ella DHD Little Googly (Kestner)	30 21 25 12 26 29
M1018 S403ST S558 S008H M1034 M3003 M1012	Liselotte (Heubach)* Little Annika Little Beth (Bru) Little Ella DHD Little Googly (Kestner) Little Greta (Nissen) Little Hanna	30 21 25 12 26
M1018 S403ST S558 S008H M1034 M3003 M1012	Liselotte (Heubach)* Little Annika Little Beth (Bru) Little Ella DHD Little Googly (Kestner) Little Greta (Nissen) Little Hanna Little May*	30 21 25 12 26 29 32
M1018 S403ST S558 S008H M1034 M1012 DAG2001- M1011 S178	Liselotte (Heubach)* Little Annika Little Beth (Bru) Little Ella DHD Little Googly (Kestner) Little Greta (Nissen) Little Hanna Little May* ILittle Mika* Little Oliver Little Oliver Little Star (S & H)	30 21 25 12 26 29 32 32
M1018 S403ST S558 S008H M1034 M1012 DAG2001- M1011	Liselotte (Heubach)* Little Annika Little Beth (Bru) Little Ella DHD Little Googly (Kestner) Little Greta (Nissen) Little Hanna Little May* ILittle Mika* Little Oliver Little Oliver Little Star (S & H) Little Sunflower	30 21 25 12 26 29 32 32 32 28 11
M1018 S403ST S558 S008H M1034 M3003 M1012 DAG2001- M1011 S178 S477ST	Liselotte (Heubach)* Little Annika Little Beth (Bru) Little Ella DHD Little Googly (Kestner) Little Greta (Nissen) Little Hanna Little May* ILittle Mika* Little Oliver Little Oliver Little Star (S & H) Little Sunflower (Heubach)	30 21 25 12 26 29 32 32 32 28 11
M1018 S403ST S558 S008H M1034 M1012 DAG2001- M1011 S178 S477ST M1013	Liselotte (Heubach)* Little Annika Little Beth (Bru) Little Ella DHD Little Googly (Kestner) Little Greta (Nissen) Little Hanna Little May* Little Mika* Little Oliver Little Oliver Little Star (S & H) Little Sunflower (Heubach) Little Swiss Heidi Peter*	30 21 25 12 26 29 32 32 32 28 11 28 11 22 32
M1018 S403ST S558 S008H M1034 M3003 M1012 DAG2001- M1011 S178 S477ST	Liselotte (Heubach)* Little Annika Little Beth (Bru) Little Ella DHD Little Googly (Kestner) Little Greta (Nissen) Little Hanna Little May* ILittle Mika* Little Oliver Little Oliver Little Star (S & H) Little Sunflower (Heubach)	30 21 25 12 26 29 32 32 32 28 11

<u>Iтем #</u> с 1 9 7	NAME	PAGE
S187 S011H	Long Face IIB (Jumeau) Lorie (K & H)*	4
S346	Lotti (H & S)*	19
OED3081	Lydia	24
SI23	, Lyric (Jumeau)	3
S198	Lyric Milette (Jumeau)	8
S663M	Margareta Mech. (AM	
6500	Halopeau)*	10
S508 S628	Marie DHD (K*R)* Marie Louise*	25 17
OED3005	Marika (Kestner)	13
S241	Marilyn (Kestner)	19
S326	Marilyn II (Kestner)	19
S449	Marnie	22
S168R	Max (K*R)*	13
S328	Meg (Kestner)	10
MI020	Meili*	32
SI41	Mein Liebling (K*R)	
SI44 SI5I	Mein Liebling II (K*R) Mein Liebling III (K*R)	$-\frac{11}{11}$
S252	Mein Liebling IV (K*R)	ΞĤ
S199	Mein Neuer Liebling	
	Rose (K*R)*	13
SI22	Melinda (Bru)*	2
S031H	Merilie (A.T.)	4
SI36	Miss Chi (B. Schmidt)*	15
SI35	Mlle. Dee	15
SI34	Mlle. Florence (F.G.)*	15
S325ST	Mlle. Lilianne (Jumeau)	15
S164	Molinne (R.D.)	7
M1037 M3002	Molli (Nissen)	26 30
S88	Molly Mora (R.D. Milette)	8
OED3033	Moritz (K*R)*	13
S556	Mutti DHD	15
	(Hertwig & Co.)	25
MI019	My Little Angelica*	32
S832	My Little Princesses	32
S824	My Princess	32
S407ST	Nancy (Heubach)	21
M2002	Nick	30
S320	Nina (Kestner)	13
S639	Nymphenburg Lady	16
S865 S881	Odelle Fairy Oliver*	31 28
S557	Oma & Opa DHD	25
S248	Opal (E. Heubach)*	19
	Oriental (Kestner)*	19
S079	Oriental Baby (A.M.)	19
S182	PAN	6
S183	PAN II	6
S556	Papi DHD	
	(Hertwig & Co.)	25
S102	Paris Lady (Kestner)*	15
S189	Pauline (Jumeau)*	4
S475ST S056	Periwinkle Peter (K*R)*	20
S414	Peterkins	22
S348	Petite AT	9
\$350	Petite Bru	9
S347	Petite EJ	9
S356	Petite FG	9
S35 I	Petite Jumeau	9
S349	Petite Laughing Jumeau	9
S352	Petite Lyric	9
S354	Petite Marque	9
S359	Petite Oriental	9
S362 S358	Petite PAN	9 9
S358 S353	Petite RD Petite Screamer	9
S355 S355	Petite Steiner	9
S082	Phenix Bébé	
	(H. Alexandre)*	7

### Mold Index by Doll Name (cont.)

	dex by Don Name (co	nt.)
<u>Ітем #</u>	NAME F	AGE
S085	Phenix Bébé III	
	(H.Alexandre)*	7
S656	Pierrot Half Dolls	24
M3001ST	Poppets	31
SI 39	Portrait of Jeanne	14
S255	Pouty Twirp*	6
S460ST	Primrose (Kestner)	20
S630	Queen Louise of Prussia <sup>3</sup>	
MI033	Rachel	27
S033H	Rentille (A.T.)	4
S194	Robert (Heubach)*	13
S435ST	Robie (Kestner)	21
S195	Rosalind (K*R)*	13
OZ003	Rosalinda	27
MI033	Roslyn	27
S257	Ruby and Jade (H & S)*	18
M5001	Sapphire*	32
S443ST	Sarah	23
S058	Shandele (Bru)	2
S059	Shandele II (Bru)	2
S065	Shandele III (Bru)	2
S094	Shandele IV (Bru, Milette	
S196	Shannon (S & H)*	13
S254	Shannon II (S & H)*	13
S087	Silver (A.T.) (Milette)	8
SI 29	Simonne (Jumeau)*	4
SI24	Singing Susanna	
	(Heubach)*	13
S627	Sisi*	17
S479ST	Snowdrop (K*R)	23
S342	Solange (Bru)	2
S330	Stephan/Stephanie	
	(Kestner)	10
S026H	Stobé (Jumeau)	14
S478ST	Summersweet (Kestner)	20
M1038	Sun-Yi (Nissen)	26
\$332	Susan (S & H)*	13
MI052	Susi (Nissen)	26
OED3066	. ,	6
S638	Sweet Clover	16
S461ST	Sweet William	23
	RTSweetheart (S & H)	15
S459ST	Sweetpea (Kestner)*	23
MI023	Swiss Heidi Peter II*	32
S864		31
	Tanzey Fairy	
S871	Tiny Fairies	31
S214	Tynie Babe (Horsman)	18
M4003	Vito	29
S869	Whispers	31
SOIOH	Whistler (Heubach)*	13
S467ST	Who, Me? (Heubach)*	23
S108	XI Girl (Kestner)	13
M1001	Zelma	27
M1025	Zelmina	27

<u>Ітем #</u> А.М.	NAME	PAGE
	Dream Baby	19
S25 I	Garnet*	19
S079	Oriental Baby	19
А.Т.		
S345	Celine	5
S093	Désirée*	5
S031H	Merilie	4
S348	Petite AT	9
S033H	Rentille	4
S087	Silver (Milette)	8
Bleuette		
\$369	Bleuette Gold	5
S366	Bleuette Jumeau	
S365	Bleuette Silver	5 5
3303	bleuette Silver	J
<b>Bru</b> 5220	Angelica Bru Têteur*	2
	Breveté	2
S324	Brevete Circle Dot Colombine*	2
S126		
SI12	Estelle*	2
S191	Leone II - Smiling Bru	14
S190	Leone - Smiling Bru	14
S403ST	Little Beth	21
SI22	Melinda*	2
S350	Petite Bru	9
S058	Shandele	2
\$059	Shandele II	2
\$065	Shandele III	2
5094	Shandele IV (Milette)	8
\$342	Solange	2
F.G.		
S665M	Carl Gustaf*	10
5018	Claudette	7
S672M	FG Mechanical	10
S017	Jean Claude*	7
S091	Lana (Milette)	8
SI34	Mlle. Florence*	15
S356	Petite FG	9
Heubach		
	Arthur	П
5012		
	Baby Stuart	19
S217	Baby Stuart Billie*	
S217 S028H		19
S217 S028H S340	Billie*	19
S217 S028H S340 S360	Billie <sup>*</sup> Bruder Argerlich	19 13 12
5217 5028H 5340 5360 5258	Billie <sup>*</sup> Bruder Argerlich Bruder Argerlich II	19 13 12 12 12
S217 S028H S340 S360 S258 S341	Billie* Bruder Argerlich Bruder Argerlich II Charmer Die Schwester	19 13 12 12 12 12
S217 S028H S340 S360 S258 S341 S361	Billie* Bruder Argerlich Bruder Argerlich II Charmer Die Schwester Die Schwester II	19 13 12 12 12 12 12
S217 S028H S340 S360 S258 S341 S361 S361 S469ST	Billie* Bruder Argerlich Bruder Argerlich II Charmer Die Schwester Die Schwester II Edelbud	19 13 12 12 12 12 12 12 23
5217 5028H 5340 5360 5258 5341 5361 5469ST 5468ST	Billie* Bruder Argerlich Bruder Argerlich II Charmer Die Schwester Die Schwester II Edelbud Edelweiss	19 13 12 12 12 12 12 12 23 23
5217 5028H 5340 5360 5258 5341 5361 5469ST 5468ST 5468ST 5453ST	Billie* Bruder Argerlich Bruder Argerlich II Charmer Die Schwester Die Schwester II Edelbud Edelweiss Elsbeth	19 13 12 12 12 12 12 12 23 23 23 23
5217 5028H 5340 5360 5258 5341 5361 5469ST 5468ST 5468ST 5453ST 5418	Billie* Bruder Argerlich Bruder Argerlich II Charmer Die Schwester Die Schwester II Edelbud Edelweiss Elsbeth Elva*	19 13 12 12 12 12 12 23 23 23 23 23
5217 5028H 5340 5360 5258 5341 5361 5469ST 5469ST 5468ST 5453ST 5418 5049	Billie* Bruder Argerlich Bruder Argerlich II Charmer Die Schwester Die Schwester II Edelbud Edelweiss Elsbeth Elva* Henri*	19 13 12 12 12 12 12 23 23 23 23 23 13
5217 5028H 5340 5360 5258 5341 5361 5469ST 5468ST 5453ST 5418 5049 5466ST	Billie* Bruder Argerlich Bruder Argerlich II Charmer Die Schwester Die Schwester II Edelbud Edelweiss Elsbeth Elva* Henri* Hey,You! (Heubach)*	19 13 12 12 12 12 12 12 23 23 23 23 23 13 23
5217 5028H 5340 5360 5258 5341 5361 5469ST 5468ST 5453ST 5418 5049 5466ST 5155	Billie* Bruder Argerlich Bruder Argerlich II Charmer Die Schwester Die Schwester II Edelbud Edelweiss Elsbeth Elva* Henri* Hey,You! (Heubach)* Johann	19 13 12 12 12 12 23 23 23 23 23 13 23 13 23
5217 5028H 5340 5360 5258 5341 5361 5469ST 5468ST 5453ST 5418 5049 5466ST 5155 5408	Billie* Bruder Argerlich Bruder Argerlich II Charmer Die Schwester Die Schwester II Edelbud Edelweiss Elsbeth Elva* Henri* Hey,You! (Heubach)* Johann June Coquette*	19 13 12 12 12 12 12 12 23 23 23 23 23 13 23 13 23 11 13
S217 S028H S340 S360 S258 S341 S361 S469ST S468ST S468ST S453ST S453ST S453ST S453ST S453ST S453ST S453ST S453ST S453ST S453ST S466ST S155 S408 S470ST	Billie* Bruder Argerlich Bruder Argerlich II Charmer Die Schwester Die Schwester II Edelbud Edelweiss Elsbeth Elva* Henri* Hey, You! (Heubach)* Johann June Coquette* Li'l Tough*	19 13 12 12 12 12 12 12 12 12 12 12 12 12 12
S217 S028H S340 S360 S258 S341 S361 S469ST S468ST S453ST S418 S049 S466ST S155 S408 S470ST S074	Billie* Bruder Argerlich Bruder Argerlich II Charmer Die Schwester Die Schwester II Edelbud Edelweiss Elsbeth Elva* Henri* Hey,You! (Heubach)* Johann June Coquette* Li'l Tough* Liselotte*	19 13 12 12 12 12 12 12 12 12 12 12 12 12 12
S217 S028H S340 S360 S258 S341 S361 S469ST S468ST S453ST S418 S049 S466ST S155 S408 S470ST S074	Billie* Bruder Argerlich Bruder Argerlich II Charmer Die Schwester Die Schwester II Edelbud Edelweiss Elsbeth Elva* Henri* Hey, You! (Heubach)* Johann June Coquette* Li'l Tough*	19 13 12 12 12 12 12 12 23 23 23 23 23 13 23
S217 S028H S340 S360 S258 S341 S361 S469ST S469ST S453ST S453ST S418 S049 S466ST S155 S408 S470ST S074 S477ST	Billie* Bruder Argerlich Bruder Argerlich II Charmer Die Schwester Die Schwester II Edelbud Edelweiss Elsbeth Elva* Henri* Hey,You! (Heubach)* Johann June Coquette* Li'l Tough* Liselotte*	19 13 12 12 12 12 12 12 12 12 12 12 12 12 12
S217 S217 S217 S328H S340 S340 S360 S258 S341 S361 S469ST S468ST S453ST S468ST S155 S408 S470ST S407ST S407ST S407ST S407ST S407ST	Billie* Bruder Argerlich Bruder Argerlich II Charmer Die Schwester Die Schwester II Edelbud Edelweiss Elsbeth Elva* Henri* Hey,You! (Heubach)* Johann June Coquette* Li'l Tough* Liselotte* Little Sunflower	19 13 12 12 12 12 12 12 12 12 12 12 12 12 12
S217 S028H S340 S360 S258 S341 S361 S469ST S469ST S468ST S453ST S418 S049 S466ST S155 S408 S470ST S074 S477ST S407ST	Billie* Bruder Argerlich Bruder Argerlich II Charmer Die Schwester Die Schwester II Edelbud Edelweiss Elsbeth Elva* Henri* Hey,You! (Heubach)* Johann June Coquette* Li'l Tough* Liselotte* Little Sunflower Nancy Robert*	19 13 12 12 12 12 12 23 23 23 23 23 23 23 23 23 13 23 13 23 13 23 13 23 23 23 23 23 23 23 23 23 23 23 23 23
S217 S028H S340 S360 S258 S341 S361 S469ST S469ST S468ST S453ST S418 S049 S466ST S155 S408 S470ST S074 S477ST S407ST S407ST S194	Billie* Bruder Argerlich Bruder Argerlich II Charmer Die Schwester Die Schwester II Edelbud Edelweiss Elsbeth Elva* Henri* Hey,You! (Heubach)* Johann June Coquette* Li'l Tough* Liselotte* Little Sunflower Nancy	19 13 12 12 12 12 23 23 23 23 23 23 23 23 23 23 23 23 23

### Mold Index by Manufacturer

<u>Iтем #</u> Jumeau	NAME	PAGE	<u>Ітем #</u> S237	NAME Hilda III
S075	Arielle	3	S237	Hilda IV
S078	Arielle II	3	\$338	Inge*
S080	Arielle III	3	S465ST	Iris
S095	Arielle IV (Milette)	8	S327	loe/losephine
\$339	Bébé Français*	4	S404ST	Kestner Baby
SI 18	Bébé Louvre	3	S072	Lady Marta
S366	Bleuette Jumeau	5	S016H	Lady Pamela
S661M	Brigitte Mechanical	10	S008H	Little Googly
SI85ST	Camille	3	OED3005	0,
S253ST	Camille II	3	S241	Marilyn
S370	Christinne	3	S326	Marilyn II
S671M	Desiree Mechanical	10	S328	Meg
S092	Dollin (Milette)	8	S320	Nina
SI75	E.J. Fashion	14	OED3023	
S357	Fashion Jumeau	15	S102	Paris Lady*
SI 10	Lady Jumeau	13	S460ST	Primrose
S026H	Lady Jumeau Stobé	14	S435ST	Robie
SI79	Long Face	4	S330	Stephan/Stephanie
S180	Long Face II	4	S478ST	Summersweet
	-	4		
S187	Long Face IIB	4	S459ST	Sweetpea* XI Girl
SI23 SI98	Lyric (Milotto)	3	S108	
	Lyric (Milette) Mlle. Lilianne	15	<b>C</b> 0 11	
S325ST			S&H	Dhuahall
S189	Pauline*	4	S457ST	Bluebell
S347	Petite EJ	9	S027H	Faye*
S351	Petite Jumeau		S197	Gisela*
S349	Petite Laughing Jumea		S158	Ingrid*
S352	Petite Lyric	9	OED3013	
S353	Petite Screamer	9		Lady Olevia
S139	Portrait of Jeanne	14	S331	Large Susan*
S129	Simonne*	4	S178	Little Star
S026H	Stobé	14	S196	Shannon*
			S254	Shannon II*
K*R	0.1010*		S332	Susan*
S509	Carl DHD*	25	SWEETHEAR	rSweetheart
S247	Emerald*	19		
S503	Gretchen DHD*	25	S.F.B.J.	
OED3025	Hans/Gretchen		S369	Bleuette Gold
	(Glass Eye)*	13	S365	Bleuette Silver
S029H	Hans/Gretchen	11	S333	Joy*
S022H	Happy*	19	S334	Joy II*
S508	Marie DHD*	25	S255	Pouty Twirp*
SI68R	Max*	13	OED3066	Suzanne
SI4I	Mein Liebling	<u> </u>		
SI44	Mein Liebling II	<u> </u>	Steiner	<u> </u>
SI5I	Mein Liebling III	<u> </u>	S039H	Celeste
S252	Mein Liebling IV		SI92ST	Chanelle*
S199	Mein Neuer		SI93ST	Chanelle II*
	Liebling Rose*	13	S025H	Julie
OED3033		13	S08 I	Kahlie
S056	Peter*	13	S99	Kahlie V (Milette)
S195	Rosalind*	13	S355	Petite Steiner
S479ST	Snowdrop	23		
			*	= Not illustrated
Kestner				
S329	Amanda	10		
S321	Ana	12		
S323	Anita	12		
S458ST	Buttercup*	23		
SI 67	Carla*	13		
S246	Century Baby*	19		
OZ007	Daisy Elmira	13		
S001H	Dear Googly	12		
S344	Elita	П		
S416ST	Gem (Kestner)	21		
S504	Gibson Girl DHD*	25		
3304				
S186	Gibson Girl II*	15		
S186				
	Gibson Girl II* Hilda Hilda II	15 18 18		

PAGE 

### **Frequently Asked Technical Questions**

Below please find an index of where to find "how-to" information on various porcelain dollmaking subjects. If you want to learn more than what's in print, take a dollmaking class at your local doll studio.Go to www.seeleys.com for complete studio locator. For fast track learning, sign up for a three-day Doll Artisan Guild seminar. Go to: www.DollArtisanGuild.org for more information on seminars and schedules.

### Casting how-to:

Gold Key to Porcelain Dollmaking (GOLDKEY) Pouring, Cleaning and Firing Greenware worksheet (GI4) Making doll teeth: Teeth and Tongue worksheet (WSBDA) Making doll teeth with mold: *Dollmaking* magazine, Apr 2002, pg. 46\*

### Cleaning how-to:

**Dust-Free Cleaning Technique:** 

Pouring, Cleaning and Firing Greenware worksheet (GI4) Gold Key to Porcelain Dollmaking (GOLDKEY) *Dollmaking* magazine, Aug 2002, pg. 45\* KwikClean Brushes Workbook (DB2003-1)\* Eye cutting: The Eyes Have It Notebook (GI5)

### Firing how-to:

Pouring, Cleaning and Firing Greenware worksheet (GI4) Gold Key to Porcelain Dollmaking (GOLDKEY) Seeley's Catalog (firing porcelain and china firing) Bisque firing difficult pieces (DB2003-3)\*

### China Painting how-to:

Waterbase Technique worksheet (GI23)

Painted Eyes and Contour shading:

Dimensional Doll Painting Technique (GIM1) Cherry Ripe worksheet (WSMD16) "Real Life Technique" (DB2003-1)\*

Complexion Connection: Dollmaking magazine, Aug 2001, pg 17-23 (doll: Willow)\*

Painting a French Manicure (nails): *Dollmaking* magazine, Oct 2002, pg. 24\*

Brush Use:

Artist Gold Brushes Step-by-step (*Dollmaking*, Apr 2001)\* Complexion Brushes Workbook (*DB2003-2*)\* Contour Brushes Step-by-step (*Dollmaking*, Dec 2002)\* Clean Up Brushes Workbook (*DB2003-3*)\* Hair Brushes Step-by-Step (*Dollmaking*, June 2002)\* Petite Brush Step-by-step (*Dollmaking*, Sept 2002)\* Ultimate Shaders Workbook (*DB2004-1*)\*

### Rochard Technique:

Doll Artisan magazine, Vol. 20 No. 1 (Jan 1997), pg. 22 (doll: Lady Stanhope)\*

DollPro magazine, Apr/May/Jun 1998 (doll: Estella)\*

- DollPro magazine, Sept/Oct 1998 (doll: Daisy Garland)\* DollPro magazine Apr/May/Jun 1999 (dolls: Estella and
- Gabrielle)\*

Dollmaking magazine, Dec 2000, pg 77-81 (doll: Kerstina)\* Dollmaking magazine, Aug 2002, pg 49 (doll: Pheobe)\*

### Assembly how-to:

- How to Attach a Cork Pate: DOLLS Beautiful magazine (DB2004-1)\*
- How to set eyes: Dollmaking magazine, Aug 2001, pg. 54\*
- How to glue on eyelashes: *Dollmaking* magazine, Apr 2001, pg 22\*
- How to attach head to a composition body: Coming in future *DOLLS Beautiful* magazine or request from Seeley's.
- How to string a composition body: Gold Key to Porcelain Dollmaking (GOLDKEY)
- How to string large porcelain bodies: *Doll Artisan* magazine Vol. 18 No. 1 (1994)\*
- How to string all bisque dolls: *Doll Artisan* magazine Vol. 17 No. 6 page 36-37\*
- How to assemble a modern doll with porcelain shoulder plate, arms and legs and cloth body: *DollPro* magazine Feb/Mar 1998\*

### Mohair Wigmaking how-to:

Dollmaking magazine, Feb 2000 (basics)\* Dollmaking magazine, June 2001 (styling)\*

### Movie Eyes how-to:

- Sleep-Eyes: Doll Artisan magazine, Vol. 23, No. 6, page 99 (Jan 2001) (doll: Lotti)\*
- Flirty Eyes: Doll Artisan magazine, Vol. 17 No. 5, page 32-35 (doll: K&R Rosalind)\*

Sleep and Flirty Eyes: Doll Artisan Vol. 25 No. 4 (Sept 2002), pages 54-61 (doll: S & H Gisela)\*

#### Lace Draping how-to:

Doll Artisan magazine Vol. 17 No. 4 (1994), pages 32-35\*

- Doll Artisan magazine Vol. 17 No. 6 (1994), pages 32-35 (porcelain flowers)\*
- Doll Artisan magazine Vol. 18 No. 4, pages 52-55 (Lace)\*
- Doll Artisan magazine Vol. 24 No. 3, pages 29-30, 46-47 (Porcelain flowers)\*
- DollPro magazine Jul/Aug 1998, page 24-27 (doll: Hanna)\*
- *Dollmaking* magazine June 2001, page 6-10 (doll: Rosalinda with Deco Dip)\*

Deco Dip: Antique Shoe worksheet (WSPP1)

### Sculpting how-to:

Sculpting Little People Vol. 1 (SLP) Sculpting Little People Vol. 2 (SLP2)

Mold Making how-to: Sculpting Little People Vol. 2 (SLP2)

### \*If this magazine is out of print, feel free to request article reprint for a small fee



# If you love porcelain dollmaking, believe in education, and want to get connected, JOIN THE DOLL ARTISAN GUILD TODAY.

### TOP 🕕 REASONS TO JOIN THE D.A.G.

- Informative Magazine: Porcelain dollmaking techniques, products, dolls, history, costuming and DAG news on events, competitions, seminars and more in DOLLS Beautiful magazine. (For German speaking members: Puppenmachen magazine) 4 times per year.
- 2 Education: Have fun and experience the very best instruction in a DAG seminar. There are many to choose from for modern and antique dolls, beginner to advanced dollmakers.
- B Discounts on dollmaking supplies from Seeley's. Many are exclusively for DAG members only.
- Output: Competition: have your dolls evaluated by expert judges. Take home beautiful ribbons and possible rosettes and Top Awards.
- S Events: Regional events around the globe are host to wonderful educational programs, competitions, doll shows and time to meet new dollmaking friends.
- **(**) Tech help: Get dollmaking tips, advice and the most up-to-date techniques from the best.
- **v** Website with information at your fingertips.
- 8 Titles: Strive towards special titles in the DAG School of Dollmaking.
- Make new friends that share your passion for dolls.
- The D.A.G. is where you go for the very best dollmaking experience, education, and fun.

# For more complete information, please contact the DAG or visit our website at: www.DollArtisanGuild.org.



Doll Artisan Guild P.O. Box 1113, Oneonta, NY 13820 Tel: 607-432-4977 • Fax: 607-432-2042 • Email: info@DollArtisanGuild.org • Website: www.DollArtisanGuild.org

🗆 US \$39.95	□ Outside US \$54.95 □ Australia/New Zealand A\$99.95 (subject to change
	Please Print Complete Name and Address Below
Email	Phone ()
If you supply u membership ben addresses. If at a	Phone ()
If you supply u membership ben addresses. If at a	us with your E-mail address, you will receive periodic messages from the DAG and Seeley's with informatic efits, upcoming events, new products, sales, tech help and more. DAG and Seeley's do not trade or sell E- any time you do not want to receive E-mails from DAG or Seeley's, please let us know by emailing us at



for all of your dolls. Made of the finest, pure virgin mohair with unmistakable color and shine. Locks are sewn into strips and are ready to sew to a wig cap. Select from 11 different shades, available in either 1 yard (MOWIGETTE) or 2 yard (MOWIG) packages. To order, add the number of your color choice after the length.

> Look for Doll Artisan Guild seminars on Mohair Wigmaking at a doll studio near you. For more information call Seeley's at (800) 433-1191 or (607) 433-1240 or email: seeley@seeleys.com. Mohair also shown on the web at www.seeleys.com.